# Concurrent Robin Hood Hashing\*

## Robert Kelly<sup>1</sup>

Maynooth University Department of Computer Science, Maynooth, Ireland rob.kelly@cs.nuim.ie

(b) https://orcid.org/0000-0001-8266-2961

#### Barak A. Pearlmutter

 $\label{lem:maynooth} \mbox{Maynooth University Department of Computer Science, Maynooth, Ireland barak@cs.nuim.ie}$ 

https://orcid.org/0000-0003-0521-4553

## Phil Maguire

Maynooth University Department of Computer Science, Maynooth, Ireland pmaguire@cs.nuim.ie

(b) https://orcid.org/0000-0002-8993-8403

#### **Abstract**

In this paper we examine the issues involved in adding concurrency to the Robin Hood hash table algorithm. We present a non-blocking obstruction-free K-CAS Robin Hood algorithm which requires only a single word compare-and-swap primitive, thus making it highly portable. The implementation maintains the attractive properties of the original Robin Hood structure, such as a low expected probe length, capability to operate effectively under a high load factor and good cache locality, all of which are essential for high performance on modern computer architectures. We compare our data structures to various other lock-free and concurrent algorithms, as well as a simple hardware transactional variant, and show that our implementation performs better across a number of contexts.

**2012 ACM Subject Classification** Theory of computation  $\rightarrow$  Concurrent algorithms

Keywords and phrases concurrency, robin hood hashing, data-structures, hash-tables, lock-free

**Acknowledgements** I want to thank William Leiserson for his help with reviewing and feedback. I also want to thank Nir Shavit for access to hardware for running the benchmarks.

# 1 Introduction

Concurrent data structures are those that allow multiple threads to operate on them without risk of data corruption, as well as providing guarantees of correctness for concurrent operations. Lock-free data structures are a class of concurrent data structures that have specific properties relating to system or thread progress guarantees. The programming of portable and practical lock-free data structures is becoming ever more practical, with the addition of mainstream language support for atomic variables, and a well defined thread memory model (see [9], [36]).

Concurrent algorithms can be separated into two classes, namely blocking and non-blocking, with both featuring further partitions based on the specific progress guarantees within those classes [23]. Blocking algorithms have well documented issues when it comes to their use. They are susceptible to deadlock, priority inversion, convoying, and a lack of

<sup>\*</sup> Paper is eligible for best student paper.

<sup>&</sup>lt;sup>1</sup> Funded by the Government of Ireland Postgraduate Scholarship.

#### 23:2 Concurrent Robin Hood Hashing

composability with respect to multiple operations on data structures. A lock-free, or non-blocking, algorithm has none of these problems. Such algorithms suffer, however, from their own set of challenges relating to memory management ([6], [5], [28], [17], [12]), correctness ([25], [26], [7]) and potentially poor performance as the system is flooded with contention under heavy write load. As hardware manufacturers resort to expanding processor core counts for enhanced performance [35], non-blocking data-structures are coming to the fore, providing more robust progress guarantees and tolerance to the suspension of threads. For end consumers to realise the full performance of their system, algorithms must efficiently exploit as many cores as possible.

Hash tables are one of the major building blocks in software applications, providing efficient implementations for the abstract data types of maps and sets. These data structures are highly versatile, making them an active area of research in concurrency (e.g. [27], [23], [24], [1], [29], [31], [33]). Hash tables are associative data structures that contain a pool of keys and associated values [13], lending themselves to efficient implementations. In general, they feature the methods insert, remove, and get, each of which is bound by  $\mathcal{O}(1)$  computational complexity while requiring  $\mathcal{O}(n)$  space [13]. Hash table algorithms achieve this performance by calculating an index, called a hash, from each key, and use this to efficiently find the relevant entry in the pool, normally an array. Unlike comparative structures, which store keys in a sorted order and binary search through the space, hash tables rely on the hash function to distribute the keys across the space. Ideally, the hash function generates a unique index for each key. In reality, however, the keys often have the same hash, creating what's known as a collision. The main problem in hash tables is how to efficiently deal with these collisions.

Hash tables can be divided into two major design variants, namely open-addressing and closed-addressing (i.e. separate-chaining). Open addressing stores the key and value pairings in different buckets in the table, either through a pointer or in the internal array itself, with a single item allowed per bucket. When a hash collision takes place (when another entry has taken the desired bucket), a new bucket is selected via some collision resolution algorithm. Separate chaining, on the other hand, stores a pointer to a list of values at that bucket, containing all the key and value pairings that collided on that bucket.

Robin Hood hashing [11] is an open-addressing hash table method in which entries in the table are moved around so that the variance of the distances to their original bucket is minimised. Insertion is a multi-stage process, potentially moving multiple items throughout the table. The general goal is to find an empty bucket, or another entry that is less 'deserving' of its bucket than the current one. If an empty bucket is found, it is taken. If another less deserving entry has been identified, then it's swapped with the current entry and 'kicked' further down the line, with this process repeating until an empty bucket is found. The serial version of Robin Hood is well suited to modern computer architecture. As CPU utilisation effectively becomes a function of the NguyenCuckoohardware memory bottleneck [14], algorithms that use the CPU cache more efficiently can enhance performance for memory bounded tasks. For instance, Robin Hood hashing has a very low expected probe count, allowing reads to be culled early even though the algorithm uses linear probing. Low probe counts mean fewer cache misses, performing very well on modern architectures. As it stands, these attractive properties have been maintained in our concurrent versions.

In Section 2 we review the current landscape of concurrent and lock-free hash tables, and the original Robin Hood algorithm. Section 3 outlines the structure of our algorithms and the various challenges encountered in adding concurrency, while Section 4 discusses the performance of these algorithms relative to competitors.

# 2 Background

## 2.1 Prior Work

A number of concurrent open-addressing hash table algorithms have been proposed. Purcell and Harris [31] presented a lock-free open-addressing hash table where per-bucket upper bounds are stored in conjunction with the keys, thus allowing searches to be culled early. Nielson and Karlsson [29] built upon the work of Purcell and Harris with a lock-free linear probing hash table, simplifying the earlier algorithm, reducing the number of bucket states required, and removing the word normally required. Herlihy, Shavit, and Tzafrir [24] presented Hopscotch Hashing, a concurrent hash-table algorithm with outstanding performance. While Hopscotch's insertions and deletions are blocking, the mutating operations are sharded over multiple locks. This algorithm allows searches, insertions, and removals to skip over irrelevant items, and is also cache aware in its reordering of entries present in the table.

Like open-addressing, separate-chaining can be implemented in many different forms. Michael [27] presented a lock-free set-based hash table, with each bucket containing a slightly modified Harris linked list [19]. Shalev and Shavit [33] presented a particularly succinct implementation of using a linked list as a hash table, indexing into it from an array of node pointers. In this case, the list can grow forever, so long as pointers to new entry points are added to prevent the probe length from growing out of control. The table can be automatically resized, as only the entry point array of pointers need be extended. Laborder, Feldman, and Dechev [16] presented their Wait-Free Hash Table, whereby a key collision at a bucket leads the bucket to be expanded into another sub-table until a point is reached such that all collisions are resolved.

## 2.2 Original Robin Hood

Robin Hood hashing was first proposed by Celis [11] in 1986. Though remaining relatively obscure, it has recently gained recognition via the new programming language Rust [3], which has adopted Robin Hood as its standard hash table algorithm. Robin Hood is an open-addressing hash table algorithm that employs linear probing for finding items and for finding spaces for new entries. Robin Hood does exactly what it says on the tin: it steals from the rich and gives to the poor. Here, 'rich' refers to items that got lucky during the hashing process, by finding a free bucket close to their original bucket. In other words, these 'rich' items have a low Distance From their expected Bucket (this distance is refered to as DFB for short) and a low expected probe count before being found. In contrast, being 'poor' means hashing to a bucket that has been heavily saturated beforehand, and thus has a high number of items to step over before finding a free bucket. 'Poor' items thus have a higher DFB, and a high expected probe count before being found.

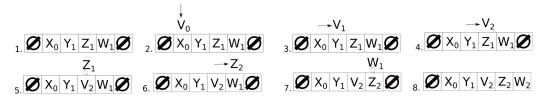


Figure 1 An example Robin Hood insertion where V is inserted into X's bucket. Each step of the insertion is numbered.

Robin Hood solves this inequality during insertion by moving existing entries around

the table. In other words, when the item being relocated has a larger DFB than the item currently being examined, these items are swapped, and the search continues for an empty bucket. Once an empty bucket is found, the relocated item is inserted, and the process terminates. Figure 1 shows an example Robin Hood insertion. In all examples the subscripts represent the DFB of each entry. Step 1 shows the table initially containing X, Y, Z, and W, each with a DFB of 0, 1, 1, and 1 respectively. Step 2 shows that V is to be inserted where X currently resides. Step 3 shows how V doesn't kick out X, as they're equal in DFB; the same is true for Y in step 4. Step 5 shows the swap between V and Z, as V is now further away than Z (DFB of 2, compared to 1). Z linear probes further down the table in step 6, and in step 7 swaps with W. Finally, in step 8 W lands in the empty bucket at the end, and the insertion process finishes. In summary, V is swapped with Z, Z is swapped with W, and, finally, W is placed in the empty bucket at the end. Figure 2 shows a comparison of the Robin Hood insertion and the same insertion using the Linear Probing collision resolution. As can be seen, the entry V ends up far further away using Linear Probing than using Robin Hood.

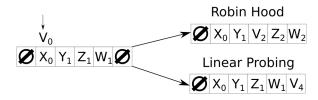


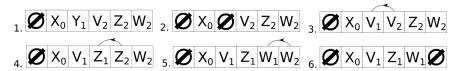
Figure 2 Comparison of Robin Hood to Linear Probing for insertion of V.

The outcome of this shuffling is a reduced average variance in DFB (i.e. reduced probe lengths). Not only does reduced variance make for more predictable performance, it also allows searches to be culled early, without having to find an empty bucket, which is typically the requirement for calling off a linear probing search. As soon as the item being examined during the search has a lower DFB than the current probing DFB the search can be called off, with the knowledge that it will be unsuccessful: the item being searched for cannot possibly be present in the table, as it would already have kicked out any items with a lower DFB than itself. Figure 3 shows an example Robin Hood search operation. The key U is being queried, probing the table as far as the bucket containing Z before terminating. The linear probing is shown in steps 1 to 3, while termination happens at step 4. Termination is possible as U is 3 buckets away from its original bucket, whereas Z is only 2, meaning U can't possibly be in the table. The reasoning is that if U were being inserted it would have displaced Z for having a higher *DFB* than itself; therefore, it cannot possibly be in the table. A similar search taking place in linear probing would have to keep searching until an empty bucket is found, resulting in far more probes at higher load factors, and higher cache misses too. We refer to this search mechanism as the Robin Hood invariant. Violating this invariant leads to a corrupted table, potentially losing items in the table. These factors enable Robin Hood to support a higher load factor, given that the expected search is only 2.6 probe counts on average for successful searches, and  $\mathcal{O}(\ln(n))$  for unsuccessful searches [11].

Figure 3 Example Robin Hood search, querying the table for the entry U.

Deletion in Robin Hood is more complicated than in linear probing. In linear probing one can simply tombstone a bucket, as it does not matter what entry was there before. However,

in Robin Hood the DFB of the entry matters, as subsequent searches employ this metric to determine if the entry being queried is contained in the table. The solution to this is to either logically mark the entry as deleted, or shift back every entry in front of it until some criterion is met. Logical deletion is unacceptable, as it causes the table to fill up and lose its efficiency, resulting in unnecessary resizes. Backward shifting effectively undoes the insertion of the entry we wish to delete from the table. An example of this is given in Figure 4. Since the removing thread cannot tell which entries the item to be deleted originally displaced to get there (assuming they aren't at their ideal bucket), we must shift back all items. The shifting is continued until we find an empty bucket or an item in its ideal bucket. Step 1 shows the initial table, step 2 shows the "nulling" of Y. Steps 3, 4, and 5 show a backward shifting entries within the table. Step 6 shows the termination of the shifting, as an empty bucket is ahead of W.



**Figure 4** Example Robin Hood deletion. Entry in question is Y.

## 2.3 K-CAS

K-CAS or, multi-word-compare-and-swap, is an extended version of CAS, supporting multiple compare-and-swap operations on many distinct memory locations, all of which either succeed or else fail together. Our algorithm employs a modified version of the K-CAS proposed by Harris, Kaiser and Pratt [20]. The K-CAS algorithm does come at a small cost, reserving an additional 0-2 bits for each word being manipulated by the algorithm. These reserved bits are needed to store run-time type information that allows descriptors to be distinguished from normal values. The standard K-CAS interface provides two functions for basic reading and writing,  $K\text{-}CAS\text{-}READ(loc: T*) \rightarrow T$  and  $K\text{-}CAS\text{-}WRITE(loc: T*, T val) \rightarrow void$ , and a mechanism for adding addresses and their values to a descriptor. The rationale for needing dedicated read and write functions is that the values being operated on have specific bits reserved to indicate an ongoing K-CAS operation. Both the read and write functions help any pending K-CAS operation installed at that particular memory location.

Traditional K-CAS implementations require a memory reclaimer system, as each descriptor must be fresh to avoid the ABA problem [30]. However, the specific K-CAS implementation we use, developed by Arbel-Raviv and Brown [8], employs descriptor reuse, thereby eliminating the need for a freshly allocated descriptor for each operation. Given that this implementation does not require a memory allocation per K-CAS operation or a reclaimer, its performance is substantially improved. This enhancement makes K-CAS a feasible concurrency primitive and, as we show, allows it to outperform the best lock-based hash-table algorithms.

## 3 Algorithm

## 3.1 Challenges For Concurrent Robin Hood

The primary challenge in making Robin Hood concurrent is, unsurprisingly, the modifying operations on the table. Both Add and Remove can modify large parts of the table, with Add potentially performing a global table reorganisation, and Remove potentially shifting back

many entries. These problems defeat naive solutions such as *sharded* locks, as Add could potentially grab all of them, leading to no concurrency. Another issue is that of deadlock; insertions at two different points in the table might grab the locks in a cyclic manner, leading to deadlock. For example, the table could have 8 locks with 8 ongoing insertions in 8 different locations. Initially, each insertion will grab one lock corresponding to the original location. If all insertions relocate an entry to another lock section, deadlock occurs. To achieve a truly concurrent implementation of Robin Hood we need an efficient mechanism to update large disparate parts of the underlying table. For this there are two options. The first is *K-CAS*, which became feasible from a performance standpoint thanks to the work of Arbel-Raviv and Brown [8]. The second choice is hardware transactional memory, which we use to provide efficient speculative lock-elision [32].

#### 3.2 Overview

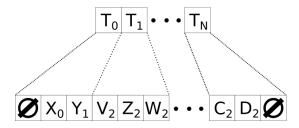
K-CAS is a natural choice for relocation-based hash table algorithms. It prohibits a number of issues that typical concurrent algorithms run into, for example, examining whether invariants hold during some intermediate operation or state. K-CAS behaves like an expressively weaker transactional memory [22], but unlike hardware transactional memory [37], it has well defined progress guarantees. Another reason for using K-CAS is that keys can be stored directly in the table, thus improving cache locality. The entry relocations initiated by modifications are summarised into a K-CAS descriptor instead of relying on in-place modifications of the table featuring entry relocation information. Threads cannot see a K-CAS operation partially completed. Nevertheless, special considerations need to made for operations when reading the table, as they can experience inconsistent views if applied naively.

Since entries can be moved around during concurrent reads, they could inadvertently miss a key due to some ongoing relocation operation. For example, when Contains uses the Robin Hood invariant to terminate a search early, there is a race with a concurrent Remove, which could have shifted that particular entry in question back through the table, behind the reader, leading to an incorrect result. This happens when Remove is called on an unrelated entry located in the vicinity of the entry being queried. An example of this phenomenon is illustrated in Figure 5. Here the entry V is being queried while at the same time entry V is being removed. When the reader gets to the bucket containing V, the remover executes its K-CAS operation, shifting a number of entries, including V, backwards. The searcher then checks the bucket after the shift and sees V as not present in the table.

■ Figure 5 The problem of concurrent searches and removals. The searcher is trying to find V while entry Y is being removed

Our solution to avoiding this race is to associate each part of the table with a timestamp, updated upon every relocation. Figure 6 shows the correspondence of timestamps to physical buckets in the table. A timestamp can be mapped onto several buckets in the table. The mapping of the timestamps is identical to how locks are *sharded* in blocking hash tables like Hopscotch Hashing [24]. When a reader is checking for the presence of a particular key, the reader remembers the timestamps encountered during its search. If the key is found and read atomically then the search can finish. However if they key isn't found the reader must check the values of those timestamps after the search has completed. If a discrepancy is

found, the search is restarted, otherwise we know for certain the key isn't in the table. When Remove is executing, it increments the timestamp every time it shifts an entry, and similarly for the Add method.



**Figure 6** An illustration of how the timestamps are sharded across multiple entries.

## 3.3 Algorithm Methods

We now outline our algorithm with annotations of code presented in Figures 7, 8, and 9, which highlight and explain important parts and what they do. The algorithmic code has been simplified in two areas. The first simplification involves timestamps: the code provided doesn't check if a timestamp has already been added to the list, nor does it check the number of entries per timestamp. The second simplification involves Remove when shuffling elements back. In both cases the code is long but simple, so we have excluded it for the sake of clarity.

```
1 fn Contains(key: K) -> bool {
 2
     start_hash: u64 = hash(key);
 3
     start_bucket: u64 = start_hash % size;
 4 retry:
 5
     timestamps: List<u64> = [];
 6
     for(i = start_bucket, cur_dist = 0;; cur_dist++, i++) {
 7
       i %= size;
8
       // Add the timestamp for that specific index.
9
       timestamps.append(read_timestamp(i));
10
       cur_key: K = K_CAS_load(table[i]);
11
       if(cur_key == Nil) { goto timestamp_check; }
12
       if(cur_key == key) { return true; }
13
       distance: u64 = calc_dist(cur_key, i); // Robin Hood Invariant
14
       if (distance < cur_dist) { goto timestamp_check; }</pre>
15
     }
16 timestamp_check:
17
     // Compare every timestamp.
18
     for(i = start_bucket, idx = 0; idx < timestamps.size(); i++, idx++) {</pre>
19
       i %= size;
20
       if(list[idx] != read_timestamp(i)) { goto retry; }
21
22
     return false; // No key
23 }
```

Figure 7 Pseudo-code for Contains

#### A - Contains

All line numbers are made in reference to Figure 7. At the beginning of the *Contains* method, a timestamp list is created. Line 9 adds the timestamp for that bucket to the list of timestamps. Line 10 loads a candidate key from the table; if it's a Nil key, then the search is culled and the timestamps are checked. Line 12 handles a matching key, returning true. Lines 13 - 14 handle the case where the distance of the key is too far away from its original bucket to be present in the table. Lines 18 - 21 check if the timestamp for the particular key has changed since the beginning of the operation, requiring the entire *Contains* method to be retried, as a key could have been missed.

```
1 fn Add(key: K) -> bool {
     start_hash: u64 = hash(key);
3
     start_bucket: u64 = start_hash % size;
4 retry:
5
     active_bucket: u64 = start_bucket;
6
     active_key: K = key;
7
     descriptor: K_CAS_Desc = create_descriptor();
8
     for(i = active_bucket, active_dist = 0;; active_dist++) {
9
       i %= size;
10
       cur_timestamp = read_timestamp(i);
11
       cur_key: K = K_CAS_load(table[i]);
12
       if(cur_key == Nil) {
13
         descriptor.add(&table[i], Nil, active_key);
         res: bool = K_CAS(descriptor); // Attempt to K-CAS operations
14
15
         if(!res) { goto retry; }
16
         return true;
       }
17
18
       if(cur_key == key) { return false; }
19
       distance: u64 = calc_dist(cur_key, i); // Robin Hood Invariant
20
       if (distance < active_dist) {</pre>
21
         descriptor.add(&table[i], cur_key, active_key); // Swap keys
22
         // Increment the timestamp within the descriptor if we haven't already.
23
         add_timestamp_increment(i, cur_timestamp);
24
         // Swap active key and kick this key down the table
25
         active_key = cur_key;
26
         active_dist = distance;
27
       }
28
     }
29 }
```

## Figure 8 Pseudo-code for Add

#### B - Add

All line numbers are made in reference to Figure 8. Add is relatively similar to the serial version. Lines 5 - 6 keep track of the entry currently being relocated via the active key, initially setting the variable to the key being inserted. Add also keeps track of

the last timestamp bucket it has incremented. This is hidden behind a helper function add\_timestamp\_increment. Timestamps are incremented to prevent a concurrently running Add or Remove from interfering with the correctness of the method. Lines 12 - 16 attempt to insert the key currently being relocated into a Nil bucket, retrying the whole Add operation on failure. Line 18 returns false upon a key match, as the entry is already in the set. Lines 19 - 26 check if an entry needs to be relocated, replacing it with the entry currently being relocated in the thread's K-CAS descriptor.

```
1 fn Remove(key: K) -> bool {
     start_hash: u64 = hash(key);
 3
     start_bucket: u64 = start_hash % size;
 4 retry:
 5
     timestamps: List<u64> = [];
 6
     descriptor: K_CAS_Desc = create_descriptor();
7
     for(i = start_bucket, cur_dist = 0;; cur_dist++, i++) {
8
       i %= size;
9
       // Add the timestamp for that specific index.
10
       timestamps.append(read_timestamp(i));
11
       cur_key: K = K_CAS_load(table[i]);
12
       if(cur_key == Nil) { goto timestamp_check; }
13
       if(cur_key == key) {
14
         // Shuffle items down until a Nil key or dist(key) == 0
15
         shuffle_items(i, cur_key);
16
         res: bool = K_CAS(descriptor);
17
         if(!res) { goto retry; }
18
         return true;
19
20
       distance: u64 = calc_dist(cur_key, i); // Robin Hood Invariant
21
       if (distance < cur_dist) { goto timestamp_check; }</pre>
     }
22
23 timestamp_check:
24
     // Compare every timestamp.
25
     for(i = start_bucket, idx = 0; idx < timestamps.size(); i++, idx++) {</pre>
26
27
       if(list[idx] != read_timestamp(i)) { goto retry; }
28
     }
29
     return false;
30 }
```

#### Figure 9 Pseudo-code for Remove

#### C - Remove

All line numbers are made in reference to Figure 9. Remove is a combination of Contains and Add. First, Remove tries to find the key. If the key isn't found then, as per Contains, timestamps are checked in case a concurrent Remove or Add has relocated the key during its search. If a key is found, then the process of deletion begins. Lines 13 - 18 constitute the deletion process. The function shuffle\_items linearly shuffles items back until a Nil key is

#### 23:10 Concurrent Robin Hood Hashing

found, or else an entry with a DFB of 0 is found. As mentioned earlier, the function is simple, though expansive, so we exclude it. Each linear shuffle is put into the K-CAS descriptor, with line  $\mathbf{16}$  performing the K-CAS operation. The ultimate outcome of this operation is the physical deletion of the entry. Lines  $\mathbf{18}$  -  $\mathbf{19}$  check for the Robin Hood invariant, terminating the search and checking timestamps if the criterion is met. Like  $\mathbf{Contains}$ ,  $\mathbf{Remove}$  will restart if there is a discrepancy in the timestamps. Lines  $\mathbf{25}$  -  $\mathbf{227}$  check the timestamps of each bucket read.

## 3.4 Proof Of Correctness

The proof of correctness is relatively simple. K-CAS [20] is itself linearisable [25], and K-CAS encodes all relocations and timestamp increments to the data structure in its descriptors. An invocation of K-CAS essentially turns each modification operation on the table into a transaction. Every Add or Remove call that results in relocations increments a timestamp via the K-CAS operation; if any reading thread were to examine the table's contents during a relocation, the reader could compare before and after timestamps so as to ensure that no item was moved during the search. Furthermore, because each reader also helps the K-CAS operation, reading the timestamp will result in one of three outcomes. Either the reader will read a new timestamp value, the same timestamp, or help the operation complete an ongoing K-CAS operation by reading the new timestamp if the operation succeeds or the old one if it fails. Readers need only ensure that the timestamps haven't changed since their initial reading. Since Remove can exit in two ways, it has two different linearisation points. The linearisation point of Add and the first code path of Remove is at line 14 in Figure 8 and line 16 in Figure 9, where the K-CAS is successfully called. Contains and the second exit point of Remove linearise at the point of successfully checking the timestamp on exit on lines 22 and 29 respectively.

## 3.5 Progress

The progress of each operation is parameterised by the progress of the K-CAS operation. If the K-CAS operation is blocking, then all method calls on the hash table are blocking. However if we have a lock-free implementation of K-CAS, then the following classifications for each method occur. Calls to Contains are obstruction-free [21], as other concurrent operations can cause a relevant timestamp to change, thus forcing the method to restart. Threads calling Contains can starve but they are not blocked if another thread dies. Add has the same progress guarantees as the underlying K-CAS. In the ideal case, where every bucket has its own timestamp, Add would not check the value of the timestamps of irrelevant entries, and thus would only be blocked by other modifying operations. Remove has two classes of progress depending on which path of the algorithm is exercised. Remove must first find the entry it wishes to remove, effectively running the same code as Contains and thus having the same classification. However, once found, the deletion of that entry is identical to the underlying K-CAS progress. In summary, lock-free K-CAS, calls to Contains are obstruction-free, calls to Add are lock-free in the ideal case, obstruction-free otherwise, and calls to Remove are obstruction-free.

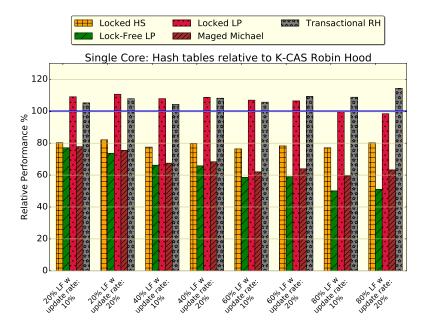
#### 4 Performance, Results, and Discussion

In this section we detail the performance and implementation of our algorithms. All of our code is made freely available online [4]. This includes K-CAS Robin Hood, the hardware

transactional [22] variant of Robin Hood hashing with lock-elision [32], the implementation of alternative competing algorithms (either coded by us or obtained via online sources), and benchmarking code which allows readers to replicate our results.

## 4.1 Experimental Setup

For our experiments we opted to use a set of microbenchmarks which stressed the hash table under various capacities and workloads. Our benchmarks were run on a 4 CPU machine, with each CPU (Intel(R) Xeon(R) CPU E7-8890 v3) featuring 18 cores with 36 hardware threads and 512 GiB RAM. The machine was running Ubuntu 14.04 with kernel version 3.13.0-141. Each thread was pinned to a specific core during testing. When scaling the number of threads, care was taken to pin the thread to a new core, avoiding  $HyperThreading^{TM}$  until necessary. We fully saturated all of a CPU's cores via  $HyperThreading^{TM}$ , before moving across to another CPU following the occupation of all execution units. This pinning strategy was used on the remaining CPUs. We controlled the effects of NUMA by specifying where each thread could allocate using the numact1 command, allocating on the RAM banks closest to the running CPUs as they came into use.



**Figure 10** Single-core relative performance of the hash-tables to K-CAS Robin Hood.

The algorithms used in the experiments are as follows: *K-CAS* Robin Hood, Transactional Robin Hood hashing, Hopscotch Hashing [24], a lock-free linear probing hash table described by Nielsen and Karlsson [29], Michael's lock-free hash table [27], and a standard linear probing scheme with the same locking strategy as Hopscotch Hashing.

A number of workload configurations were used in graphing the results. Four load factors of 20%, 40%, 60%, and 80% were chosen, along with two update workload configurations, namely 10% and 20%, referred to herein as 'light' and 'heavy'. Both of the workload configurations were tried at the specified load factors, and both were used for comparing the different Robin Hood hashing algorithms against each other, and against competitors. We sized the tables at  $2^{23}$  to ensure that they wouldn't fit into the cache, thereby exposing

	Configurations (Load factor w/ Updates)							
Hash Tables	20%	20%	40%	40%	60%	60%	80%	80%
	w/	w/	w/	w/	w/	w/	w/	w/
	10%	20%	10%	20%	10%	20%	10%	20%
Hopscotch Hashing	89%	84%	75%	76%	70%	75%	66%	71%
Lock-Free LP	182%	208%	233%	254%	314%	329%	478%	506%
Locked LP	214%	220%	207%	190%	196%	208%	196%,	211%
Maged Michael	114%,	108%,	101%,	103%	98%	102%	96%,	100%
Transactional RH	85%	86%	85%,	85%	96%	93%	98%	95%

**Table 1** Cache misses relative to *K-CAS* Robin Hood single-core.

each algorithm's effective cache use. The key space was equal to the size of the table, and was filled to the specified load factors. The scalable JeMalloc [15] allocator was used in the experiments and no memory reclamation system was used in algorithms that traditionally require one.

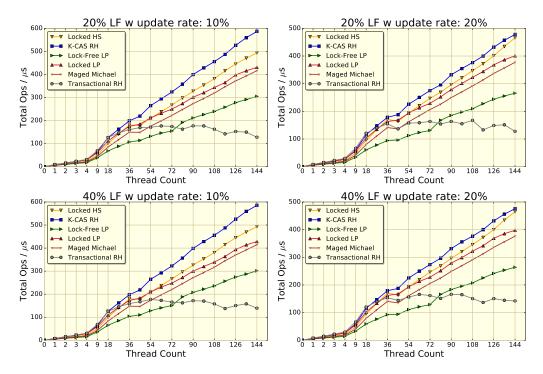
The testing process was carried out as follows: Each thread calls a random method with a random argument from some predefined method and key distribution. All threads are synchronised before execution on the data structure, and for a specified amount of time rather than a specific number of iterations. Each thread counts the number of operations it performed on the structure during the benchmark. The total amount of operations per microsecond for all threads is then graphed. Each experiment was run five times for 10 seconds each, and the average of each result was computed and plotted. All of our algorithms were written in C++11, and compiled with g++ 4.8.4 with 03 level of optimisation. Cache misses were collected via PAPI [2].

#### 4.2 Discussion and results

As is clear from the results in Figure 11, 12 the K-CAS Robin Hood hashing algorithm is faster than their competitors. In all results K-CAS Robin Hood algorithm come out on top due to better cache locality and algorithmic efficiency. Across all graphs there are two significant dips in performance. The first is when increasing from 18 to 27 threads, which is the point where  $HyperThreading^{TM}$  kicks in. The second is at 36 threads, where threads are pinned to a different CPU socket. The use of another socket requires inter-socket communication and NUMA effects, reducing overall performance. All these effects become most pronounced when a significant write load is placed on the tables.

In order to gain an understanding of general operation overhead, we measured single-core performance. The performance is measured against K-CAS Robin Hood. In Figure 10 we see that Hopscotch Hashing, Maged Michael's Separate Chaining, and lock-free Linear Probing are significantly slower than the other algorithms. The reason for this is two-fold. First, the issue of cache efficiency arises: lock-free linear probing and separate chaining use dynamic memory allocation, meaning that a pointer dereference is needed for every bucket access. While Hopscotch Hashing doesn't use dynamically allocated memory, it does put more pressure on the cache by storing the original hash of a key inside the table. However it should be noted that it doesn't put as much pressure on the cache as K-CAS Robin Hood, as per Table 1. The second issue is the amount of work carried out for every operation: Hopscotch Hashing is the most complicated, executing more code and performing more operations in comparison to locked linear probing.

The cache results can be seen in Table 1 as a percentage relative to K-CAS Robin Hood

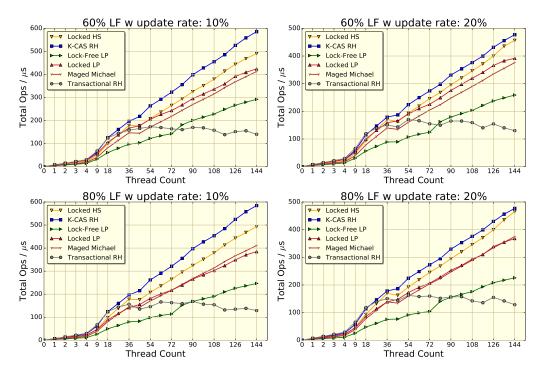


**Figure 11** Performance graphs for the hash tables at 20% and 40% load factors at two update rates.

for a single core. These cache statistics were measured over the course of the entire execution of the benchmark for each table and for each configuration. Hopscotch Hashing fairs very well as it is able to skip over irrelevant entries. Lock-Free Linear Probing uses dynamic memory and thus puts enormous pressure on the cache. Locked Linear Probing puts a similar amount of pressure on the cache regardless of load factor, the reason for this is the table fills up over time with tombstones, forcing operations to take roughly the same amount of time regardless of load factor. This phenomenon is called *contamination* [18]. Maged Michael [27] fairs reasonably well even though it uses dynamic memory. However very few buckets have more than a single node meaning few extra nodes are needed. Transactional Robin Hood performs better as it does not need to consult an extra timestamp array or any extra K-CAS descriptor, forcing an extra level of indirection.

At 20% load factor Hopscotch Hashing is quite close to K-CAS Robin Hood, with the gap closing at a heavy write load due to CAS contention. At 40% load factor the picture is similar to before, with the only exception being that the node based structures dip further in performance. At 60% and 80% the performance of update-light algorithms is similar, with a large and growing gap in between the Robin Hood algorithm and the rest. Again, under a more update-heavy load the gap gets smaller, though Robin Hood still remains on top. The reason for the closing of the gap is that backward shifting all the elements at the higher load factor means an increase in the number of CAS operations. The transactional variant of Robin Hood scales well until 18 threads, after which  $HyperThreading^{TM}$  causes a slight kink, and once another CPU socket is utilised the performance drops off and never recovers.

## 23:14 Concurrent Robin Hood Hashing



**Figure 12** Performance graphs for the hash tables at 60% and 80% load factors at two update rates.

## 4.3 Future Work

An area we don't deal with is resize, specifically, when to resize the table and how to do it. Lock-free resize methods have been discussed [1] as well as naturally resizable tables (e.g. [33]). To the best of our knowledge there has not yet been a formally published generic hash table resize method. Another item for future work is a combination of lock-free K-CAS and transactional [22] memory, such as those presented by Trevor Brown [10] for lock-free trees. A similar exploration for Robin Hood and other hash tables benchmarked would be of interest. Also applying the work done by Siakavaras et el. [34] shows that naive application of hardware transactional systems to data-structures perform poorly and require algorithm changes to operate efficiently. Future work of determining which algorithmic changes to Robin Hood would make it more performant for hardware transactional memory.

## 5 Conclusion

We have presented an obstruction-free Robin Hood hashing algorithm which achieves superior performance relative to other concurrent algorithms with similar capabilities, and a hardware transaction variant which demonstrates best in class performance. These results establish that the Robin Hood algorithm is algorithmically suited to concurrency. Our experiments have shown that it scales normally at low thread counts, and significantly better at higher thread counts. Unlike linear probing, the algorithm can scale effectively to significantly higher load factors. It is very simple in nature, relying primarily on an efficient K-CAS, as well as being highly portable, using only single word compare-and-swap instructions, with no memory reclaimer required.

#### - References

- 1 Lock-free/wait-free hash table. http://web.stanford.edu/class/ee380/Abstracts/070221\_LockFreeHash.pdf. Accessed: 2017-05-04.
- 2 Papi. http://icl.cs.utk.edu/papi/. Accessed: 2018-02-23.
- 3 Rust collections hash table. https://doc.rust-lang.org/std/collections/struct. HashMap.html. Accessed: 2017-05-07.
- 4 Source code for lock-free robin hood benchmark. https://github.com/DaKellyFella/OPODIS-2108-Submission. Accessed: 2018-08-04.
- 5 Dan Alistarh, William Leiserson, Alexander Matveev, and Nir Shavit. Forkscan: Conservative memory reclamation for modern operating systems. In *Proceedings of the Twelfth European Conference on Computer Systems*, EuroSys '17, pages 483–498, New York, NY, USA, 2017. ACM. doi:10.1145/3064176.3064214.
- 6 Dan Alistarh, William M. Leiserson, Alexander Matveev, and Nir Shavit. Threadscan: Automatic and scalable memory reclamation. In *Proceedings of the 27th ACM Symposium on Parallelism in Algorithms and Architectures*, SPAA '15, pages 123–132, New York, NY, USA, 2015. ACM. doi:10.1145/2755573.2755600.
- 7 Afshin Amighi, Stefan Blom, and Marieke Huisman. Vercors: A layered approach to practical verification of concurrent software. In 24th Euromicro International Conference on Parallel, Distributed, and Network-Based Processing, PDP 2016, Heraklion, Crete, Greece, February 17-19, 2016, pages 495–503, 2016. doi:10.1109/PDP.2016.107.
- 8 Maya Arbel-Raviv and Trevor Brown. Reuse, don't recycle: Transforming lock-free algorithms that throw away descriptors. In *DISC*, 2017.
- 9 Mark John Batty. The c11 and c++11 concurrency model. http://www.cl.cam.ac.uk/~mjb220/thesis/thesis.pdf. Accessed: 2017-05-04.
- Trevor Brown. A template for implementing fast lock-free trees using htm. In Proceedings of the ACM Symposium on Principles of Distributed Computing, PODC '17, pages 293–302, New York, NY, USA, 2017. ACM. doi:10.1145/3087801.3087834.
- 11 Pedro Celis. Robin Hood Hashing. PhD thesis, Waterloo, Ont., Canada, Canada, 1986.
- Nachshon Cohen and Erez Petrank. Efficient memory management for lock-free data structures with optimistic access. In *Proceedings of the 27th ACM symposium on Parallelism in Algorithms and Architectures*, pages 254–263. ACM, 2015.
- 13 Thomas H. Cormen, Clifford Stein, Ronald L. Rivest, and Charles E. Leiserson. Introduction to Algorithms. McGraw-Hill Higher Education, 2nd edition, 2001.
- 14 Ulrich Drepper. What Every Programmer Should Know About Memory, 2007.
- 15 Jason Evans. Jemalloc, Retrieved 2018-08-06. Available at https://github.com/jemalloc/jemalloc.
- 16 Steven Feldman, Pierre LaBorde, and Damian Dechev. A wait-free multi-word compare-and-swap operation. *International Journal of Parallel Programming*, 43(4):572–596, Aug 2015. doi:10.1007/s10766-014-0308-7.
- 17 Keir Fraser. Practical lock-freedom. Technical report, University of Cambridge, Computer Laboratory, 2004.
- 18 G. H. Gonnet and R. Baeza-Yates. Handbook of Algorithms and Data Structures: In Pascal and C (2Nd Ed.). Addison-Wesley Longman Publishing Co., Inc., Boston, MA, USA, 1991.
- 19 Timothy L. Harris. A pragmatic implementation of non-blocking linked-lists. In Proceedings of the 15th International Conference on Distributed Computing, DISC '01, pages 300–314, London, UK, UK, 2001. Springer-Verlag.
- 20 Timothy L. Harris, Keir Fraser, and Ian A. Pratt. A practical multi-word compare-and-swap operation. In *Proceedings of the 16th International Conference on Distributed Computing*, DISC '02, pages 265–279, London, UK, UK, 2002. Springer-Verlag.

- 21 Maurice Herlihy, Victor Luchangco, and Mark Moir. Obstruction-free synchronization: Double-ended queues as an example. In *Proceedings of the 23rd International Conference on Distributed Computing Systems*, ICDCS '03, pages 522–, Washington, DC, USA, 2003. IEEE Computer Society.
- 22 Maurice Herlihy and J. Eliot B. Moss. Transactional memory: Architectural support for lock-free data structures. In *Proceedings of the 20th Annual International Symposium on Computer Architecture*, ISCA '93, pages 289–300, New York, NY, USA, 1993. ACM. doi: 10.1145/165123.165164.
- 23 Maurice Herlihy and Nir Shavit. *The Art of Multiprocessor Programming*. Morgan Kaufmann, 1 edition, March 2008.
- Maurice Herlihy, Nir Shavit, and Moran Tzafrir. Hopscotch Hashing. In DISC '08: Proceedings of the 22nd international symposium on Distributed Computing, pages 350–364, Berlin, Heidelberg, 2008. Springer-Verlag. doi:10.1007/978-3-540-87779-0\\_24.
- Maurice P. Herlihy and Jeannette M. Wing. Linearizability: A correctness condition for concurrent objects. ACM Trans. Program. Lang. Syst., 12(3):463–492, July 1990. doi: 10.1145/78969.78972.
- 26 K. Rustan M. Leino and Peter Müller. A Basis for Verifying Multi-threaded Programs, pages 378–393. Springer Berlin Heidelberg, Berlin, Heidelberg, 2009. doi:10.1007/978-3-642-00590-9\_27.
- 27 Maged M. Michael. High performance dynamic lock-free hash tables and list-based sets. In *Proceedings of the fourteenth annual ACM symposium on Parallel algorithms and architectures*, SPAA '02, pages 73–82, New York, NY, USA, 2002. ACM. doi: 10.1145/564870.564881.
- Maged M. Michael. Hazard pointers: Safe memory reclamation for lock-free objects. *IEEE Trans. Parallel Distrib. Syst.*, 15(6):491–504, June 2004. doi:10.1109/TPDS.2004.8.
- 29 Jesper Puge Nielsen and Sven Karlsson. A scalable lock-free hash table with open addressing. SIGPLAN Not., 51(8):33:1–33:2, February 2016. doi:10.1145/3016078.2851196.
- 30 Andris Padegs. System/370 extended architecture: Design considerations. *IBM Journal of Research and Development*, 27(3):198–205, 1983.
- Chris Purcell and Tim Harris. Non-blocking Hashtables with Open Addressing, pages 108–121. Springer Berlin Heidelberg, Berlin, Heidelberg, 2005. doi:10.1007/11561927\_10.
- 32 Ravi Rajwar and James R Goodman. Speculative lock elision: Enabling highly concurrent multithreaded execution. In *Proceedings of the 34th annual ACM/IEEE international symposium on Microarchitecture*, pages 294–305. IEEE Computer Society, 2001.
- 33 Ori Shalev and Nir Shavit. Split-Ordered Lists: Lock-Free Extensible Hash Tables. In *Proceedings of the 22nd Annual ACM Symposium on Principles of Distributed Computing* (PODC '03), pages 102–111, July 2003.
- D. Siakavaras, K. Nikas, G. Goumas, and N. Koziris. Massively concurrent red-black trees with hardware transactional memory. In 2016 24th Euromicro International Conference on Parallel, Distributed, and Network-Based Processing (PDP), pages 127–134, Feb 2016. doi:10.1109/PDP.2016.65.
- 35 Herb Sutter. The Free Lunch Is Over: A Fundamental Turn Toward Concurrency in Software. Dr. Dobb's Journal, 30(3), 2005.
- Lea Doug William Pugh, Adve Sarita. Jsr 133: Javatm memory model and thread specification revision. https://www.jcp.org/en/jsr/detail?id=133. Accessed: 2017-05-04.
- 37 Richard M. Yoo, Christopher J. Hughes, Konrad Lai, and Ravi Rajwar. Performance evaluation of intel® transactional synchronization extensions for high-performance computing. In *Proceedings of the International Conference on High Performance Computing, Networking, Storage and Analysis*, SC '13, pages 19:1–19:11, New York, NY, USA, 2013. ACM. doi:10.1145/2503210.2503232.