Fringe banking and financialization: Pawnbroking in pre-famine and famine Ireland

Eoin McLaughlin¹

Rowena Pecchenino²

¹ University College Cork
 ² Maynooth University

Correspondence Eoin McLaughlin Email: eoin.mclaughlin@ucc.ie

Abstract

Pawnbroking, one of the oldest and most accessible forms of credit, was a common feature of life in pre-famine and famine Ireland. This article studies the role of pawnbroking in the Irish financial system during this important period, applying insights from modern studies on fringe banking. In the period under study, a formal tiered financial system existed; regulated joint-stock banks offered services to industry and the better off, while fringe banks provided financial services largely, but not exclusively, to unbanked groups. The main findings are that pawnbrokers provided a steady source of credit throughout the island of Ireland and that this credit stream was more durable than that provided by alternative financial service providers in the fringe banking market, especially during the famine. Our findings suggest a nuanced interpretation is needed as we find strong interrelationships between the various financial service providers.

KEYWORDS

financialization, fringe banking, Ireland, pawnbroking

'Fringe' banking (pawnbrokers, cheque cashing operators, and payday lenders)—an established, growing, and competitive provider of financial services to a wide swathe of society—has boomed in the last three decades.¹ Yet it is derided by its mainstream

This is an open access article under the terms of the Creative Commons Attribution-NonCommercial-NoDerivs License, which permits use and distribution in any medium, provided the original work is properly cited, the use is non-commercial and no modifications or adaptations are made.

^{© 2021} The Authors. The Economic History Review published by John Wiley & Sons Ltd on behalf of Economic History Society.

¹ In the US the number of pawnbrokers more than doubled from 4 849 in 1986 to 11 683 in 2003, peaking at 12 356 in 2001; Caskey, 'Fringe banking and the rise of payday lending'. As of 2018 there were approximately 10 000 shops in the US catering to 7.4% of all US households; National Pawnbrokers Association FAQ (2018), https://nationalpawnbrokers.org/ pawn-industry-faqs/ (accessed on 17 Nov. 2021). Pawnshops now offer innovative services, including online pawning;

competitors² and such providers are accused of charging 'extortionate' interest rates. Empirical studies have attempted to explain determinants of fringe banking and their effects on various individual and social outcomes; the jury is still out on whether fringe banking is bane or benefit.³ Using Ireland as a case study, this article offers a historical perspective to the literature on fringe banking and identifies the persistent importance of one type of fringe bank—pawnbrokers—as a source of credit and liquidity to the unbanked as well as to the cash-strapped, but asset-rich, middle classes.

As one of the most accessible forms of credit on the British Isles, pawnbroking was exceptionally common in nineteenth-century Britain and Ireland. The role of the pawnbroker, traditionally referred to as the 'people's banker' or 'poor man's bank' (although used by the middle classes and wealthy as well), was to provide liquidity to households.⁴ Many contemporary social commentators and modern scholars, perhaps viewing pawnbroking more from a moral rather than a strictly economic perspective, have portrayed pawnbrokers negatively. For example, Daniel O'Flinn, parish priest of Aghada, stated, 'I believe them a great nuisance and temptation to the poor in general, for they cannot always release what they have pawned'.⁵ Meanwhile, Clear notes that 'pawning meant that those with the least money paid over and over again for their meagre goods'.⁶ Notable contemporaries, however, saw things differently. The Marshal of Dublin, whose office acted as the registrar of pawnbrokers in Ireland, asserted: 'it is a well known fact that the more prosperous a city or town is, the more prosperous it is for the pawnbroking trade, and consequently it is so with a nation'.⁷

This article examines whether pawnbroking is better described historically as the last desperate option of the truly poor, as often portrayed by nineteenth-century social reformers such as Smiles,⁸ or a valued and legitimate financial service for a wide swathe of the population. Moving beyond anecdotal accounts, this study outlines the geographic distribution and determinants of pawnbroking in early nineteenth-century Ireland. We use a cross-section of pawnbrokers in the year immediately prior to the famine, relying on a newly compiled, manually collected and collated dataset of all available pawnbroker information for the period 1838–48. These data are from published Parliamentary Papers and other contemporaneous sources. As in many modern studies, it

⁴ Fitzpatrick, *Three brass balls*, p. 55; Tebbutt, *Making ends meet*, p. 22.

⁵ Reports on the State of the Poor (P.P. 1836, XXX, XXXI, XXXII, XXXIII, XXXIV), supplement to app. E, p. 193.

⁶ Clear, Social change, pp. 31–2; Clear cites Fitzpatrick's (Three brass balls) narrative account of pawnbroking.

⁷ Reports of the Corporation of Dublin, *Report of the Town Clerk*, p. 40. Pawnbrokers were often held in high esteem as recognized providers of economic and social good in eighteenth-century England; Tomkins, 'Pawnbroking'.

⁸ Smiles, Self-help.

PawnGuru blog, https://blog.pawnguru.com/ (accessed on 17 Nov. 2021)Caskey and Zikmund, 'Pawnshops'; Caskey, *Fringe banking*; idem, 'Fringe banking and the rise of payday lending'; Brooks, 'Credit past due'; Rivlin, *Broke, USA*; Prager, 'Determinants'; Rowlingson, Appleyard, and Gardner, 'Payday lending in the UK'; McMahon, 'Regulation and development'.

² Kubrin, Squires, Graves, and Ousey, 'Fringe banking'.

³ Consumer protection agencies see payday loan terms, often more than 350% annually, as extortionate (Elliehausen and Lawrence, 'Payday advance credit'; Stegman, 'Payday lending') and the marketing practices of payday lenders as predatory (Elliehausen, 'Analysis'), leading to reductions in borrower well-being (Melzer, 'Real costs'). Other studies show that these loans can impose a smaller burden than paying late fees, re-establishing a utility, or paying a bank overdraft fee, thereby improving lives (Morse, 'Payday lenders'; Morgan, 'Defining and detecting'; Morgan and Strain, 'Payday holiday'), and can be offered by traditional financial institutions, removing detrimental features and promoting saving, to the benefit of both borrower and lender (Stegman, 'Payday lending').

is difficult to observe pawnbroking loan use directly,⁹ but by collating sources this study finds evidence of ubiquitous pawnbroking activity. Because pawnbroking is only one of many fringe banking institutions, this study also explores its relationship with other microfinance institutions, in particular microsavings and microcredit.¹⁰ For the Irish of minimal means, the so-called industrious poor, there were two primary sources of formal credit—pawnbrokers and Loan Funds, either Loan Fund Societies (LFSs) or Reproductive Loan Funds—and one savings institution, Trustee Saving Banks (TSBs).¹¹

The article proceeds from here by giving an overview of the empirical literature on fringe banking followed by an outline of the legal environment. The subsequent sections explore the supplyand demand-side of pawnbroking in pre-famine and famine Ireland.

I | FRINGE BANKING AND PAWNBROKING

⁶Fringe banking' is a term associated with alternative providers of financial services relative to retail banks. It encompasses a wide array of service providers including payday lenders, cheque cashers, pawnbrokers, rent-to-own stores, and subprime mortgages, as well as a combination of the above.¹² In all cases these providers of credit charge more for their services than retail banks, while providing credit, often without credit checks, when retail banks will not. The focus of this section is on pawnbroking, the original fringe banking institution, as other providers did not exist in nineteenth-century Ireland.¹³

Today, pawnbrokers are still a major source of credit throughout the world.¹⁴ They help reduce transaction costs, because pawnbrokers are not interested in the use of the funds proffered, and overcome the asymmetric information problems that plague financial intermediation by providing fully collateralized credit. Pawnbrokers make loans based on the appraised value of a pledge, the collateral, giving the borrower a percentage of this valuation. When a loan is repaid with interest, the borrower redeems their pledge. If the borrower defaults, the lender assumes ownership of the pledge, and then sells it to recoup costs and make a profit.

Caskey, in a study of US pawnbroking in the 1980s, suggests four reasons for the high cost of borrowing, as indicated in online appendix table S1 for nineteenth-century Ireland and Britain: first, all collateral is individually assessed and stored locally; second, scale economies are unrealized because customers patronize local brokers; third, borrower transportation costs create local monopolies; and fourth, collateral storage on site generates high security costs.¹⁵ This leads to 'geo-graphic areas [that] are generally served by numerous, dispersed [monopolistically competitive]

⁹ Bhutta, 'Payday loans'.

¹⁰ The unbanked are more likely to use fringe banking services; Fox and Woodhall, 'Cashed out'; Visano, 'Different and unequal'.

¹¹ McLaughlin and Pecchenino, 'Financial inclusion'.

¹² Caskey, Fringe banking; Graves, 'Landscapes of predation'.

¹³ Many studies cited below discuss 'payday loans' which include pawnbrokers who provide both services. See Stegman, 'Payday lending', for an overview of the payday lending literature.

¹⁴ Bouman and Houtman, 'Pawnbroking'; Lamberte, 'Analysis of the role'; Skully, 'Development of the pawnshop industry'; Ismail and Ahmad, 'Pawnshop'; World Bank, *World development report 2014*.

¹⁵ Caskey, Fringe banking, p. 112.

fringe banks, which operate at less than their most efficient scale'.¹⁶ Minkes's findings for British pawnbroking generally agree with those of Caskey, noting in addition that, where the interest rate chargeable is constrained by statute, competition could manifest itself in the proportion lent on the value of the pledges.¹⁷

As national data on fringe banking are not readily available,¹⁸ the empirical literature has divided into two strands: one estimates the spatial determinants of fringe banking and a second estimates the impact of fringe banking on economic and social outcomes. Both branches use cross-sectional spatial data to address empirical questions. Some studies focusing on social and economic impacts have access to time-series data from specific lenders.

The spatial determinants of fringe banking consider several hypotheses: the retreat/availability of commercial banks and thrifts (spatial void), educational levels, poverty rates, population density, presence of minorities, and differences in inter-state regulatory environments. Studies range in unit of spatial analysis from state to county.¹⁹ Most studies are cross-sectional, and findings vary according to the data and methodology adopted. While studies using similar data tend to agree on key factors, demographic (ethnicity, poverty, education) correlates, and the influence of regulation (more stringent regulation reduces the number of fringe banks), there are differences in terms of the relationship with the wider financial system. For example, Prager, analysing fringe banks per million at the county level, finds that banks are correlated positively with pawnshops in urban areas and negatively with fringe banks in rural areas.²⁰ However, Fowler et al., analysing the number of pawnshops by county (using count models), find banks and pawnshops are uncorrelated.²¹

Despite several high-profile studies, the literature on outcomes associated with fringe banking remains inconclusive as to whether fringe banking is a beneficial source of short-term credit or a high-interest option that entraps borrowers in a cycle of debt.²² A related strand of literature focuses on the relationship between fringe banking, specifically pawnbroking, and crime.²³ The results are varied and inconclusive.

II | PAWNING IN IRELAND: INSTITUTIONAL CONTEXT AND DATA CONSTRAINTS

In contrast to continental Europe, pawnbroking was a privately operated trade in Ireland. Scant archival material survives relating to pawnbroker activities. Instead, the main sources for

²³ Fass and Francis, 'Where have all the hot goods gone?'; Lee, Gainey, and Triplett, 'Banking options'; Kubrin et al., 'Fringe banking'; Wilcox and Eck, 'Criminology of the unpopular'.

¹⁶ Ibid., p. 114.

¹⁷ Minkes, 'Decline of pawnbroking'.

¹⁸ Stegman, 'Payday lending'.

¹⁹ Caskey, 'Pawnbroking in America'; idem, *Fringe banking*; Shackman and Tenney, 'Effects of government regulations'; Fowler, Cover, and Kleit, 'Geography of fringe banking'; Prager, 'Determinants'; Gallmeyer and Roberts, 'Payday lenders'; Cover, Fuhrman Spring, and Garschick Kleit, 'Minorities on the margins?'; Graves, 'Landscapes of predation'; Smith, Smith, and Wackes, 'Alternative financial service providers'; Faber, 'Cashing in on distress'.

²⁰ Prager, 'Determinants'.

²¹ Fowler et al., 'Geography of fringe banking'.

²² For example, Bhutta, Skiba, and Tobacman, 'Payday loan choices'; Morgan, Strain, and Seblani, 'Payday credit access'; Zinman, 'Restricting consumer credit access', versus Melzer, 'Real costs'; Carrell and Zinman, 'In harm's way?'.

analysing nineteenth-century pawnbroking are a series of social reform-motivated parliamentary enquiries²⁴ and government publications.²⁵ Laws enacted in the 1780s regulated pawnbroking in Ireland for over 180 years, with the specific Irish laws continuing to be enforced in Ireland after the Act of Union in 1801.²⁶ In 1843 a bill to reform Irish pawnbroking was proposed,²⁷ but did not progress beyond committee stage.²⁸ Extensive lobbying by the Pawnbrokers Association (established in 1836) ensured it was unsuccessful.²⁹ Following parliamentary enquiries in the 1860s, pawnbroking laws were reformed in Great Britain, but these reforms did 'not extend to Ireland'.³⁰

For this study we manually collected and collated available pawnbroker information for the period 1838–48 from published Parliamentary Papers. These data provide information on the location of pawnbrokers, the aggregate amount of credit provided, the number of loans (tickets), and, in a small sample, the redemptions of pledges. Before discussing these data in detail, we contextualize the institutional structure and explain why these data have been underutilized in existing studies.

The Irish pawnbroking acts stated that the Marshal of Dublin was the registrar of pawnbrokers in Ireland and an auctioneer of forfeited pledges in the city of Dublin. The office of the Marshal of Dublin had been established in 1688, the third year of the reign of James II. The initial functions of the office were: 'Governor of the City Marshalsea, for confinement of debtors under warrants from Courts under control of the Corporation; storage of goods seized under City attachments; and attendance on the Lord Mayor on state occasions'.³¹ These functions became obsolete, and the position evolved into a more ceremonial role, although with the requirement of regulating the pawnbroking trade throughout Ireland.

Pawnbrokers were required to submit monthly returns to the Marshal of Dublin, who was required to submit an annual abstract to Parliament. The legislation stipulated that pawnbrokers who did not submit returns would be fined 40 shillings (£2). The requirement of submitting returns was not enforced but, instead of issuing fines for non-compliance, an annual sum of £1 was requested from pawnbrokers by the Marshal in lieu of their returns.³² This custom was alleged to have continued throughout the nineteenth century, giving the Marshal 'a sinecure income of

²⁵ For example, Papers Relating to Proceedings for the Relief of the Distress (P.P. 1849, XLVIII).

²⁶ Irish Parliament, 26 Geo. 3 & 28 Geo. 3; Irish Republic, 31/1964.

²⁷ Bill to Amend the Laws Relating to Pawnbroking in Ireland (P.P. 1843, III).

²⁸ Raymond's ('Pawnbrokers in Dublin', pp. 19–20) thesis is based on the mistaken belief that the 1843 bill reforming Irish pawnbroking was enacted.

²⁹ Hardaker, Brief history, pp. 62, 73–4; Report of the Commissioner Appointed to Inquire into the Laws of Pawnbroking in Ireland (P.P. 1867–8, XXXII), p. 2.

³⁰ Report from the S.C. on State of Law affecting Pawnbrokers (P.P. 1870, VIII); S.C. on State of Law affecting Pawnbrokers (P.P. 1871, XI); 35 & 36 Vict., section 2; Hancock, 'Extension'. From the outset there was no reference to Ireland in any of the pawnbroking bills; Bill to Amend the Laws Relating to Pawnbrokers (P.P. 1870, III); Bill for Consolidating with Amendments (P.P. 1872, III); Report from the S.C. on Pawnbrokers Bill (P.P. 1872, XII); Bill [as Amended by the S.C.] for Consolidating with Amendments (P.P. 1872, III).

³¹ Reports of the Corporation of Dublin, Report of the Town Clerk, pp. 20-1.

³² First Report of the Commissioners (P.P. 1835, XXVII, XXVIII), pp. 36–7; Report from the S.C. on Pawnbroking in Ireland (P.P. 1837–8, XVII), QQ. 886–7; Reports of the Corporation of Dublin, Report of the Town Clerk, p. 23. Unashamedly, one of the Marshals in the early 1830s was alleged to have issued receipts to pawnbrokers who paid the £1 requested in lieu of their returns; First Report of the Commissioners (P.P. 1835, XXVII, XXVIII), p. 37.

²⁴ First Report of the Commissioners (P.P. 1835, XXVII, XXVIII); Reports on the State of the Poor (P.P. 1836, XXX, XXXI, XXXII, XXXII, XXXIII, XXXIV); Report from the S.C. on Pawnbroking in Ireland (P.P. 1837–8, XVII); Report of the Commissioner Appointed to Inquire into the Laws of Pawnbroking in Ireland (P.P. 1867–8, XXXII).

considerable amount by compromising an important duty of the office'.³³ The issue was compounded by the position of the Marshal being temporary, elected at the behest of Dublin Corporation, and unsalaried and dependent on fees 'legally payable to him by virtue of his office'.³⁴ Thus, when in 1886 the then Marshal, John S. Carroll, attempted to enforce compliance from pawnbrokers, his requests were ignored. He stated: 'my only remedy would be to go through the country and sue each individual. This would involve an enormous expenditure, and which my present position would hardly justify'.³⁵

Given the sporadic undertaking of duty by various Marshals, surviving pawnbroker data are quite scarce and patchy. Pre-1837 pawnbroker data were under-reported. From 1837, after Marshal John Judkin Butler visited towns and their pawnbrokers, a clearer picture of pawnbroking becomes available.³⁶ Butler's successor, Thomas Reynolds, provided returns for the years 1844–8, during the crucial years of the Irish famine. Successors to the office in the 1850s and 1860s also provided returns.³⁷ These isolated sources provide a sense of the number of pawnbrokers, around 450–500, equating to *c*. 55–60 per million capita, and the scale of their activities; pawnbroker loans were in the region of £1–£2 million per annum (see table 1). These data cover key years during the famine, highlighting the 14 per cent year-on-year increase in pawnbroker lending in 1845, lending that was sustained in 1847, only retreating in 1848. The scale of pre-famine pawnbroking activity was similar to other contemporary microfinance institutions but, unlike pawnbrokers, LFSs and TSBs experienced significant declines in activity in the famine years. This comparison highlights the significance of pawnbrokers as a stable source of credit to the poor during the famine years.³⁸

The traditional practice of pawnbrokers is to make primarily short-term loans based on the appraised value of an item, giving the borrower a percentage of this valuation.³⁹ LFS loans were similar but unsecured, with 20-week terms and weekly repayments. In Ireland pawnbroker loan terms depended on the value of the durable pledge (the size of the initial loan), ranging from six to 12 months.⁴⁰ For example, loans were issued up to 80 per cent of the estimated value of durable goods (plate and jewellery), and in the region of 66 per cent or less for non-durable goods (clothes). According to Edward Homan, a Limerick pawnbroker in the 1830s, loan valuations were based on what a pawnbroker would 'get on them after 12 months', taking storage and depreciation

³³ Reports of the Corporation of Dublin, *Report of the Town Clerk*, p. 23.

³⁴ Dublin City Archive, Dublin City Council/History, City Marshal, R1/01/03.

³⁵ Reports of the Corporation of Dublin, Report of the City Marshal's Office, p. 39.

³⁶ Report from the S.C. on Pawnbroking in Ireland (P.P. 1837-8, XVII), p. 163.

³⁷ For example, National Archives of Ireland, Dublin, OP 1865/123, OP 1868/22, OP 1868/23, OP 1870/40, OP 1870/42.

³⁸ A strand of LFSs called Reproductive Loan Funds operated in the provinces of Munster and Connaught. They were completely wound up in 1848: Irish Reproductive Loan Fund Society Act, 1848, 11 & 12 Vict., c. 115.

³⁹ The pawnbroking business in Victorian Ireland worked as follows. An individual would bring an, or several, item(s) to a pawnbroker. The pawnbroker would assess the pledge(s), accepting those with estimated resale value greater than inventorying and other transaction costs. The pawnbroker offered the pledger a loan based on the value of the pledge(s). If accepted, the information concerning each pledge would be entered into the pawnbroker's daybook. A duplicate ticket, provided to the pledger for a penny, described the pledge, provided an inventory number, the amount lent, the interest charged (based on the schedule in online app. tab. S1), the date at or before which the pledge could be redeemed, and the date at which the pawnbroker could bring the item to sale. More could be charged on pledges of greater value. When the pledged item(s) were redeemed, the pawnbroker's daybook would show the redemption date and the interest paid. Pledges not redeemed would be sold, with the date of sale chosen to maximize value. This information would be recorded in the pawnbroker's daybook.

⁴⁰ Report of the Commissioner Appointed to Inquire into the Laws of Pawnbroking in Ireland (P.P. 1867–8, XXXII), p. 27.

AggregatereturnsIncompleteTicketsLoansMeanloanLoansreturns (no.)returns (no.)(millions)(f millions)size (f)(f millions)3918 0.30 0.06 0.18 (f millions)3918 0.30 0.06 0.18 (f millions)3918 3.27 0.48 0.14 13118 3.27 0.48 0.14 2502 6.31 0.39 0.13 2502 6.31 0.85 0.13 445 66 9.85 1.19 0.13 452 6.31 0.85 0.13 462 -1.181 1.61 0.14 504 -1.181 1.61 0.14 501 -1.181 1.61 0.14 501 -1.181 1.61 0.13 486 -1.181 1.61 0.13 -1 -1.25 0.12 0.86 -1 -1.25 -1.25 0.12 -1 -1.25 -1.25 0.12 -1 -1.25 -1.25 0.12 -1 -1.25 -1.25 0.12 -1 -1.25 -1.25 0.25		Pawnbrokers	S				Loan funds		Savings banks	
39 18 0.30 0.06 0.18 131 18 3.27 0.48 0.14 84 17 2.76 0.39 0.13 84 17 2.76 0.39 0.13 225 4 6.52 0.88 0.14 226 2 6.31 0.85 0.13 245 6 9.85 1.19 0.13 445 66 9.85 1.19 0.13 462 $ 1.81$ 1.61 0.14 1.70 462 $ 1.181$ 1.61 0.14 1.70 504 $ 1.181$ 1.61 0.14 1.76 1.77 501 $ 1.14.00$ 1.89 0.13 1.77 1.77 1.77 $ 0.72$ 1.77 1.77 486 $ 0.72$ 0.72		Aggregate returns (no.)	Incomplete returns (no.)	Tickets (millions)	Loans (£ millions)	Meanloan size (£)	Loans (£ millions)	Pawnbroker Ioans relative to LFS Ioans (%)	Savings (£ millions)	Pawnbroker loans relative to TSB savings (%)
	1832	39	18	0.30	0.06	0.18				
84 17 2.76 0.39 0.13 225 4 6.52 0.88 0.14 250 2 6.31 0.85 0.13 250 2 6.31 0.85 0.13 445 66 9.85 1.19 0.13 462 - 11.81 1.61 0.14 1.70 504 - 13.15 1.84 0.14 1.86 501 - 13.15 1.89 0.13 1.77 1 486 - 10.79 1.35 0.12 0.86 1 1 - - - - - 0.13 1.77 1 1 486 - 10.79 1.35 0.12 0.86 1 1 - - - - - - 0.72 1	1833	131	18	3.27	0.48	0.14				
225 4 6.52 0.88 0.14 250 2 6.31 0.85 0.13 250 2 6.31 0.85 0.13 445 66 9.85 1.19 0.13 462 - 11.81 1.61 0.14 1.70 504 - 13.15 1.84 0.14 1.86 501 - 14.00 1.89 0.13 1.77 486 - 10.79 1.35 0.12 0.86 1 - - - - - 0.12 0.86 1 - - - - - 0.12 0.86 1	1834	84	17	2.76	0.39	0.13				
250 2 6.31 0.85 0.13 445 66 9.85 1.19 0.13 462 - 11.81 1.61 0.14 1.70 504 - 13.15 1.84 0.14 1.86 501 - 13.15 1.89 0.13 1.77 486 - 10.79 1.35 0.12 0.86 1 - - - - - 0.72 0.86 1 - - - - - 0.72 0.72 1	1835	225	4	6.52	0.88	0.14				
445 66 9.85 1.19 0.13 462 - 11.81 1.61 0.14 1.70 504 - 13.15 1.84 0.14 1.86 501 - 13.15 1.89 0.13 1.77 1 486 - 10.79 1.35 0.12 0.86 1 - - - - - 0.72 0.72 1001 1.20 1.20 1.20 1.20 0.55	1836	250	2	6.31	0.85	0.13				
$\begin{array}{cccccccccccccccccccccccccccccccccccc$	1837	445	66	9.85	1.19	0.13				
504 - 13.15 1.84 0.14 1.86 501 - 14.00 1.89 0.13 1.77 1 486 - 10.79 1.35 0.12 0.86 1 - - - 10.79 1.35 0.12 0.86 1 - - - - 0.12 0.72 1	1844	462	Ι	11.81	1.61	0.14	1.70	94.68	2.75	58.57
501 - 14.00 1.89 0.13 1.77 486 - 10.79 1.35 0.12 0.86 - - - - 0.72 1001 1.70 1.20 0.65	1845	504	I	13.15	1.84	0.14	1.86	98.80	2.92	62.98
486 - 10.79 1.35 0.12 0.86 0.72 1001 1.30 0.65	1846	501	I	14.00	1.89	0.13	1.77	106.72	2.86	66.18
	1847	486	I	10.79	1.35	0.12	0.86	156.88	2.41	56.00
	1848	I	Ι	I	I	I	0.72	I	1.33	I
CO'O - 67'T T6'OT	1849	I	I	10.91	1.29	I	0.65	198.67	1.20	107.57

TABLE 1 Pawnbroking returns, 1832–44

PAWNBROKING IN IRELAND

909

14680289, 2022, 3, Downloaded from https://onlinelibrary.wiley.com/doi/10.1111/ehr.13132 by Halth Research Board, Wiley Online Library on [07/09/2023], See the Terms and Conditions (https://onlinelibrary.wiley.com/doi/10.1111/ehr.13132 by Halth Research Board, Wiley Online Library on [07/09/2023], See the Terms and Conditions (https://onlinelibrary.wiley.com/doi/10.1111/ehr.13132 by Halth Research Board, Wiley Online Library on [07/09/2023], See the Terms and Conditions (https://onlinelibrary.wiley.com/doi/10.1111/ehr.13132 by Halth Research Board, Wiley Online Library on [07/09/2023], See the Terms and Conditions (https://onlinelibrary.wiley.com/doi/10.1111/ehr.13132 by Halth Research Board, Wiley Online Library on [07/09/2023], See the Terms and Conditions (https://onlinelibrary.wiley.com/doi/10.1111/ehr.13132 by Halth Research Board, Wiley Online Library on [07/09/2023], See the Terms and Conditions (https://onlinelibrary.wiley.com/doi/10.1111/ehr.13132 by Halth Research Board, Wiley Online Library on [07/09/2023], See the Terms and Conditions (https://onlinelibrary.wiley.com/doi/10.1111/ehr.13132 by Halth Research Board, Wiley Online Library on [07/09/2023], See the Terms and Conditions (https://onlinelibrary.wiley.com/doi/10.1111/ehr.13132 by Halth Research Board, Wiley Online Library on [07/09/2023], See the Terms and Conditions (https://onlinelibrary.wiley.com/doi/10.1111/ehr.1312.by Halth Research Board, Wiley Online Library on [07/09/2023], See the Terms and Conditions (https://onlinelibrary.wiley.com/doi/10.1111/ehr.1312.by Halth Research Board, Wiley Online Library on [07/09/2023], See the Terms and Conditions (https://onlinelibrary.wiley.com/doi/10.1111/ehr.1312.by Halth Research Board, Wiley Online Library on [07/09/2023], See the Terms and Conditions (https://onlinelibrary.wiley.com/doi/10.1111/ehr.1312.by Halth Research Board, Wiley Online Library on [07/09/2023], See the Terms and Conditions (https://onlinelibrary.wiley.com/doi/10.1111/ehr.1312.by Halth Research Board, Wiley Online Library on [0

reported in Irish Examiner, 29 May 1850. Loan Fund and TSB data: McLaughlin, 'Charitable loan fund societies'.

costs into account.⁴¹ Interest charges, displayed in online appendix table S1, varied according to the sum lent.⁴² For loans under £10, pawnbrokers were exempt from usury laws. While Irish rates were higher than those permitted in Britain for most of the period,⁴³ British rates were increased after the 1872 Pawnbroker Act.⁴⁴ In contrast to pawnbrokers, the legislation-imposed ceiling on LFSs' discount rates were much lower, initially at 12 per cent, reduced to 8.25 per cent in 1843.⁴⁵

The scope of pawnbroker lending was legally constrained by an easily evaded £10 loan ceiling.⁴⁶ Above £10 usury laws applied. The market for loans greater than £10 was very competitive with moneylenders, private banks, and, from the mid-1820s onwards, joint-stock banks (JSBs). Such competition limited pawnbrokers' potential profitability for this class of loans. Yet, in terms of competing with rival microcredit providers (LFSs), also bound by a £10 ceiling, pawnbrokers' ability to operate above the ceiling was crucial to maintaining business operations.

Defaulted pledges were sold at public auction with notice of the auction given to the pledge owners,⁴⁷ although defaulting borrowers rarely attended.⁴⁸ The main buyers were dealers in second-hand goods.⁴⁹ Private sale was also used to dispose of unredeemed stock.⁵⁰ Redemption and re-sale were important components of the cyclically sensitive pawnbroking trade.

There were no major barriers to becoming a pawnbroker in nineteenth-century Ireland. All one needed was to purchase a licence and provide two sureties (bondsmen), acquire premises, and make loans.⁵¹ There were no minimum capital requirements as pawnbrokers were self-capitalized and did not accept deposits. Legal restrictions were imposed to ensure only people of 'honest repute' obtained licences.⁵² Part of the motivation for this requirement of upstandingness was the potential association between pawnbrokers and crime, a worry that persists today, since pawnbrokers could launder the proceeds of petty criminal activity. Pawnbrokers found guilty of dealing in stolen goods could be deprived of their licence, prohibited from trading, and subject to police search if a warrant was acquired.⁵³ Available evidence suggests the fear of losing a licence was a sufficient deterrent.

⁴³ Ó Gráda, 'Soláthar Creidmheasa', p. 132.

⁴⁴ Pawnbrokers Act, 1872, 35 & 36 Vict., c. 93.

⁴⁵ McLaughlin and Pecchenino, 'Financial inclusion', tab. 2.

⁴⁶ Report from the S.C. on Pawnbroking in Ireland (P.P. 1837–8, XVII), p. xv; 28 Geo. III, section 19.

⁴⁷ Report of the Commissioner Appointed to Inquire into the Laws of Pawnbroking in Ireland (P.P. 1867–8, XXXII), p. 30. The case of Rev. Hansborough versus Mr. F. Byrne (Pawnbroker, Great Britain St, Dublin) is a good example of proceedings; *Freemans Journal*, 20 Dec. 1851.

⁴⁸ Report from the S.C. on Pawnbroking in Ireland (P.P. 1837–8, XVII), Q. 956; Report of the Commissioner Appointed to Inquire into the Laws of Pawnbroking in Ireland (P.P. 1867–8, XXXII), p. 30.

⁴⁹ Report from the S.C. on Pawnbroking in Ireland (P.P. 1837–8, XVII), QQ. 340–1; Report of the Commissioner Appointed to Inquire into the Laws of Pawnbroking in Ireland (P.P. 1867–8, XXXII), pp. 29–30.

⁵⁰ Papers Relating to Proceedings for the Relief of the Distress (P.P. 1849, XLVIII), p. 150.

⁵¹ Occasional advertisements in newspapers offered established pawnbroker shops for sale, with or without existing stock; for example, *Freemans Journal*, 22 Jan. 1846; 20 March 1847.

⁵² Report from the S.C. on Pawnbroking in Ireland (P.P. 1837–8, XVII), p. xii.

⁵³ 28 Geo. III, c. 49 [I], section 5; *Report of the Commissioner Appointed to Inquire into the Laws of Pawnbroking in Ireland* (P.P. 1867–8, XXXII), p. 10. While evidence is scant, the fear that pawnbrokers provide a way to dispose of stolen goods persists today. See Fass and Francis, 'Where have all the hot goods gone?'.

⁴¹ Report from the S.C. on Pawnbroking in Ireland (P.P. 1837–8, XVII), QQ. 936–8.

⁴² Ibid., p. iv.

The major distinction between pawnbroking in the British Isles and in continental Europe was the private nature of pawnbroking in the former and public in the latter. Large municipal pawnbrokers were found throughout Europe.⁵⁴ Recent studies have highlighted the significance of their operation in European cities where they catered to a wide array of borrowers from the poorest to the wealthy.⁵⁵ In the Americas, the European model of municipal pawnbroking was replicated in Mexico City, albeit with a sizeable private pawn market that catered to the poorer residents,⁵⁶ while the British model was implemented in the US.⁵⁷ Attempts to introduce private equivalents of the continental municipal institutions in the British Isles were undermined by the extensive competition from private pawnbrokers;⁵⁸ however, attempts to replicate charitable pawnshops (loan societies) in the US, although not municipally supported, were relatively more competitive as they adopted price floors, operated primarily in more affluent neighbourhoods, and had much greater capital backing.⁵⁹

It is possible to get an insight into the level of competition in Irish pawnbroking from the registration dates in pawnbroker returns. In 1844, 45 per cent of pawnbrokers were new entrants, registered between 1840 and 1844, and new firms made 35 per cent of loans (see online appendix figure S1).⁶⁰ A Herfindahl–Hirschman index (HHI) of activity of the 467 pawnbrokers in 1844 reveals that tickets had a HHI score of 0.0043 (0.43 per cent) and the score for lending was 0.0052 (0.52 per cent). Based on the names of listed pawnbrokers, 14 pawnbrokers had more than one, usually two, premises.⁶¹ Taking this into account, the reweighted HHIs change marginally to 0.0054 (0.54 per cent) and 0.0060 (0.60 per cent). This suggests a highly competitive trade, contrary to Caskey, since a HHI index of zero implies perfect competition.⁶² While similar data are unavailable for commercial banks, data from LFSs reveal similar levels of competition; in 1845 the HHI score for LFS lending was 0.0083 (0.83 per cent), only marginally higher than the HHI score for pawnbroking.

Pawnbrokers' practice of lending close to 100 per cent of the value of pledges, rather than engaging in price competition, also suggests a highly competitive industry. This is corroborated by contemporary testimony.⁶³ During the famine period, some pawnbrokers declared that one of the

⁵⁶ The Mexican Monte de Piedad was a municipal institution that catered to middle-class residents, and made loans to private pawnbrokers and governments. It later opened a savings bank to help fund lending operations; Francois, *Culture of everyday credit*.

⁵⁷ Woloson, In hock.

⁵⁸ McLaughlin, 'Experiment'.

⁵⁹ For example, investors in the the Provident Loan Society of New York were a 'who's who' of New York's commercial elite, including J. P. Morgan who invested tens of thousands of dollars in the venture; Woloson, *In hock*, p. 165.

⁶⁰ Thirteen pawnbrokers are recorded as having resigned their positions. A further two Dublin-based pawnbrokers were recorded as having died (William Parkes, registered in 1825, and Michael McGarry in 1836); *Return from the Marshal of the City of Dublin* (P.P. 1845, XLV).

⁶¹ There were three exceptions. William H. Trenwith ran three pawnshops in Cork; Anne and John Higgins had three pawnshops, two in Waterford and one in Cork; and John Slattery had five pawnshops, three in Waterford.

62 Caskey, Fringe banking.

⁶³ Report from the S.C. on Pawnbroking in Ireland (P.P. 1837–8, XVII), QQ. 849, 858–61, 1078–82, 1091.

⁵⁴ Persson and Sharp, *Economic history*, pp. 152–3, contextualise municipal pawnshops within wider debates surrounding usury.

⁵⁵ Danierei, *Credit where credit is due*; Führer, 'Pawning in German working-class life'; Carbonell-Esteller, 'Montes de Piedad'; Pastureau and Blancheton, 'Success of the Bordeaux Mont-de-Piété'; Murhem, 'Credit for the poor'; Carboni and Fornasari, "'Untimely" demise'; Colvin, Henderson, and Turner, 'Origins'.

main causes of decline in their business activity was enhanced competition: the entry of rival pawnbrokers in their locality.⁶⁴

Published pawnbroker returns provide only summary information on the number and amount of loans, making it difficult to generalize about capital levels and profitability. There is, however, a detailed return of 22 pawnbrokers from Cork City in 1837.⁶⁵ In this sample, mean income, including tickets, was 7.85 per cent of loan turnover, which is very similar to the finding by Minkes of 7 per cent for British pawnbrokers.⁶⁶ The mean profit was 4.24 per cent of loan turnover, giving a mean return on capital of 14.54 per cent. For comparison, in 1842 LFSs' income to loan ratio averaged 3.62 per cent and profit to loan averaged 1 per cent, while return to capital averaged 3.95 per cent in 1842.

III | THE FORMAL MICROFINANCE LANDSCAPE

Pre-famine pawnbroking is of particular interest in relation to microfinance institutions in nineteenth-century Ireland. Existing scholarship on pre-famine and famine Ireland has tended to focus on specific aspects of microcredit but not their inter-relationships. Ó Gráda's study of moneylenders during the famine discusses pawnbrokers and LFSs, but not the relationship between them.⁶⁷ Hollis and Sweetman's study of microcredit in pre-famine Ireland focuses on LFSs alone but the authors acknowledge this particular focus ignores the sizeable amount of credit provided by pawnbrokers.⁶⁸ Recent work by Goodspeed on LFSs in Ireland completely overlooks the relationship between LFSs and pawnbrokers and mistakenly conflates pawnbroking and LFSs.⁶⁹

In contrast to pawnbrokers, LFSs offered cheap loans without the requirement of providing pledges.⁷⁰ LFS loans, generally to smallholders and hucksters, used various means, including social pressure and weekly instalments, to ensure repayment. LFSs were generally open only one or two days per week. LFSs offered relatively low-interest loans: 8.25 per cent APR compared to 25–50 per cent APR charged by pawnbrokers. This price differential should have rung the death knell for pawnbroking.⁷¹ However, although LFS loans were cheap and small from the perspective of the better off, they were much larger than the typical loan from a pawnbroker, a traditional provider of credit for the industrious poor,⁷² and required sureties as well as an economic rationale

⁶⁸ Hollis and Sweetman, 'Microcredit', p. 353.

⁶⁹ Goodspeed, *Famine and finance*; idem, 'Microcredit and adjustment'. There is limited evidence to support Goodspeed's claim that pawnbrokers 'reconstituted as loan funds' (ibid., p. 267). Pawnbrokers were registered as sole traders and very few partnerships existed. LFSs operated as mutual societies with depositor-members. Re-registering as an LFS would imply lower profits, and a change in business model and organizational structure. Although the historical focus on formal providers of credit such as LFSs may be due to the wider availability of preserved records (Honohan, 'Finance', p. 63), the same information is not as prevalent for informal lenders (for example, mealmongers or gombeenmen).

⁷⁰ Hollis and Sweetman, 'Microcredit'; McLaughlin and Pecchenino, 'Financial inclusion'.

⁶⁴ Papers Relating to Proceedings for the Relief of the Distress (P.P. 1849, XLVIII), pp. 151, 153.

⁶⁵ Report from the S.C. on Pawnbroking in Ireland (P.P. 1837–8, XVII), p. 226.

⁶⁶ Minkes, 'Decline of pawnbroking', p. 14.

⁶⁷ Ó Gráda, Black '47 and beyond.

⁷¹ For example, Report from the S.C. on Loan Fund Societies (Ireland) (P.P. 1854–5, VII), p. 55.

⁷² Ó Gráda, 'Soláthar Creidmheasa'.

for the loan, imposing additional and potentially non-trivial costs on the borrower.⁷³ Pawnbrokers cared only about the value of the pledge. In fact, the average weekly LFS repayment was approximately the same size as the total average loan from pawnbrokers.

In the peak year of LFS registration, there were 461 (55 LFSs per million capita).⁷⁴ LFSs were predominantly rural institutions; there was only one in Belfast in 1841 and none thereafter, and two in Dublin City in 1842. LFSs were designed as charitable institutions whose profits were supposed to be applied to charitable expenditure. LFS pamphleteers claimed that the LFSs were established to provide cheap credit for the 'industrious poor' and specifically to curb the influence of usurers, such as mealmongers, gombeenmen, and pawnbrokers.⁷⁵ A number of LFSs also operated charitable pawnbrokers, known as Monts-de-Piété. This practice was not always looked upon favourably.⁷⁶ Overall, contemporary opinion was divided, with some placing LFSs in the same bracket as, or worse than, pawnbrokers.⁷⁷ Porter notes, however, that one of the benefits of the LFS systems was the formalization of informal credit; deposits in LFSs were derived from formerly 'usurious' lenders who found LFSs attractive as they both provided higher returns and 'saves them all risk and trouble attendant on lending'.⁷⁸

The availability of credit from pawnbrokers enabled some LFS borrowers to repay their LFS loans and thus maintain their ability to borrow at all. Evidence to the Devon Commission in the mid-1840s alleged that struggling LFS borrowers were obliged to pawn assets to repay loans,⁷⁹ because their income flow was lumpy but LFS loan repayment schedules were smooth. Those using a pawnbroker's services were not selling their valuable assets; rather they were smoothing their income flow with the intention of reclaiming their goods. In a subsequent inquiry into LFSs in 1855, Rev. Irwin suggested that LFSs replaced some pawnbrokers, but he also argued that LFSs stimulated the pawnbroking trade as people who could not make loan repayments were 'forced' to borrow.⁸⁰ There is also some anecdotal evidence to suggest utilization of both services. For example, Mr. Murphy, a tailor in Kinsale, had debts at both the local LFSs (£3 5s.) and pawnbroker (five £1 loans).⁸¹

Savings banks, first introduced in the 1810s, were set up exclusively to provide savings services to the poor. By 1841 there were 10 TSBs per million capita. A key distinction between savings banks found in Ireland (and Great Britain) and contemporary savings banks found in Europe and the

76 See Nation, 14 Dec. 1844.

⁷³ When someone had an urgent need for money or wished to take advantage of lower prices for provisions early in the day, pawning was quicker than waiting on the formalities of a loan application to an LFS; *Report from the S.C. on Pawnbroking in Ireland* (P.P. 1837–8, XVII), Q. 706.

⁷⁴ Higgins, "'Gombeenman", shows there are different uses and origins of the word 'gombeen' and that it has come to mean either 'usurer' or 'mealmonger', and that the earliest use of the term dates to 1862 in Coulter's *The west of Ireland*. In the quotation Porter deliberately uses the word 'usurer' rather than gombeen, but infers the same meaning as gombeen. The 461 figure comes from the 300 LFSs registered with the Loan Fund Board in 1842 and an additional 161 Reproductive Loan Funds that were affiliated with a London board. All Reproductive Loan Funds were closed simultaneously in 1848.

⁷⁵ For debates surrounding the facts and fiction of the 'gombeenman' in Irish economic history, see Gibbon and Higgins, 'Patronage'; Kennedy, 'Sceptical view'; and Higgins, ''Gombeenman''; although in these works the discussion is centred primarily on the post-famine period, particularly twentieth-century experience.

⁷⁷ See Nenagh Guardian, 18 Feb. 1843.

⁷⁸ Porter, 'Statistical account', p. 216. See Higgins, "Gombeenman", for a discussion of the etymology of the word gombeen.

⁷⁹ Evidence Taken before Her Majesty's Commissioners of Inquiry (P.P. 1845, XIX), witnesses 431, 538, 983, QQ. 30, 27, 22.

⁸⁰ Report from the S.C. on Loan Fund Societies (Ireland) (P.P. 1854–5, VII), QQ. 863–71.

⁸¹ Freemans Journal, 21 Feb. 1848.

US was that savings banks in Ireland did not provide credit services, so did not fund local investment. Further, they had annual (£30) and total (£150) deposit ceilings per account over the period of this study. TSBs offered high return but illiquid deposits; they required notice of withdrawal, with this process taking at least a week.⁸² Savers balanced their immediate but uncertain need for liquidity with their need for long-term saving. Liquidity was ensured by holding real assets. As Washington notes, the unbanked traditionally saved in easily pawnable goods (jewellery or gold).⁸³ Since pawnbrokers were open every day they could quickly realize the value of tangible savings.⁸⁴ Long-term financial security was ensured by holding saving deposits.

Pawnbroking developments are relevant in relation to developments in retail banking in the nineteenth century. Ireland possessed JSBs that performed saving and loan functions across their branch network. From 1783 to 1820 the Bank of Ireland was the only JSB on the island. It operated on a unit bank principle with no branches despite pleas from merchants in Belfast and Cork.⁸⁵ Outside Dublin, small private banks were the norm. The 1819–20 Irish financial crisis saw the closure of many private banks, particularly in Munster.⁸⁶ It was not until the legal impediments to the formation of JSBs were removed in 1825 that branch banking institutions could again provide banking services.⁸⁷ Until they did, effectively after the famine, pawnbrokers, however imperfectly, provided needed financial services locally.

Following the approaches of Caskey, Prager, and Fowler et al.,⁸⁸ it is possible to assess formally what factors influenced pawnbroking in relation to other financial institutions in the prefamine period using information from Marshal of Dublin reports.⁸⁹ A cross-section of pawnbroker data is analysed for the year 1844,⁹⁰ the year preceding the famine, when there were 463 pawnbroking offices recorded, making loans worth £1.6 million on 11.81 million pledges. This data are arranged by electoral division, and are georeferenced and matched with corresponding baronial divisions (using qGIS software),⁹¹ a level of administrative aggregation used for collecting census returns.⁹²

The number of pawnbrokers registered dwarfs the number of LFS at their peak (300), although the number is roughly equal when Reproductive Loan Funds that operated in Munster and Connaught are taken into account. The mean number of pawnbrokers was 1.44 per barony, a value skewed by the high concentration of pawnbrokers in Belfast and Dublin. Excluding these cities, the mean per barony was 1.19. Lending was considerable, totalling £1.6 million; when Belfast and

- ⁸⁴ Johnson, Saving and spending.
- ⁸⁵ Hall, History of the Bank of Ireland, p. 172.
- 86 Kenny and Turner, 'Wildcat bankers'.
- ⁸⁷ See Barrow, Emergence of the Irish banking system.
- ⁸⁸ Caskey, *Fringe banking*; Prager, 'Determinants'; Fowler et al., 'Geography of fringe banking'.

⁸⁹ Papers Relating to Proceedings for the Relief of the Distress (P.P. 1849, XLVIII), pp. 154–7; Colvin et al. ('Origins') use a similar approach to analyse the market entry of cooperative banks in the Netherlands in the 1890s, although the distinction there is that pawnbrokers were one of the incumbent institutions.

⁹⁰ Data from famine years are not used because of the distorting influence of the famine on the pawnbroker as well as census variables.

⁹¹ QGIS 3.14 Madeira using the 'join attributes by location' application.

 92 Average barony size was 260 km² with a standard deviation of 200 km². Without Dublin and Belfast the average barony was 262 with a standard deviation of 199. The largest barony (Kilmacrenan, in Donegal) was 1248 km². The smallest baronies were cities *c*. 2–4 km².

⁸² Johnson, Saving and spending, p. 114.

⁸³ Washington, 'Impact'.



TABLE 2 Summary of number of pawnbrokers and pawnbroker loans

Barony	Mean	Std. dev.	Maximum
All baronies			
322 baronies, no pawnbrokers	present in 111 baronies		
No. of pawnbrokers	1.44	4.44	42
Loans (£)	5007	34 322	567 300
Loans per 100 capita	12.24	38.61	330
Mean loan (£)	0.05	0.09	0.49
All baronies (excluding Belfast 319 baronies, no pawnbrokers	<i>,</i>		
No. of pawnbrokers	1.19	3.11	39
Loans (£)	2 871	11 902	176 712
Loans per 100 capita	11.02	35.17	330
Mean loan (£)	0.05	0.09	0.49
Munster			
77 baronies, no pawnbrokers p	resent in 38 baronies		
No. of pawnbrokers	2.58	5.43	39
Loans (f)	7 570	22 809	176 712
Loans per 100 capita	22.2	58.9	330
Mean loan (£)	0.10	0.12	0.49
Leinster			
125 baronies, no pawnbrokers	present in 26 baronies		
No. of pawnbrokers	0.79	3.89	42
Loans (£)	5 773	50 761	567 300
Loans per 100 capita	10.1	32.3	244
Mean loan (£)	0.03	0.06	0.30
Ulster 72 baronies, no pawnbrokers p	resent in 35 baronies		
No. of pawnbrokers	1.96	5.16	41
Loans (£)	3 690	15 513	129 238
Loans per 100 capita	10.3	28.1	188
Mean loan (£)	0.06	0.08	0.36
Connaught 48 baronies, no pawnbrokers p	resent in 12 baronies		
No. of pawnbrokers	0.50	1.41	9
Loans (£)	877	3 208	21 610
Loans per 100 capita	4.8	19.5	125
Mean loan (£)	0.03	0.06	0.18

Source: Papers Relating to Proceedings for the Relief of the Distress (P.P. 1849, XLVIII).

Dublin are excluded, this total is significantly lower at £0.9 million, but still a sizeable source of credit. Loans per 100 capita are £12.24 or £11.02 excluding the two cities and the mean loan size is £0.05 (one shilling). The largest mean loan size is outside the major cities, driven by Munster's active pawnbroking trade (see table 2).

Prager and Fowler et al. use demographic characteristics, such as race, age, education, and poverty, from the census to study the determinants of fringe banking.⁹³ The census of Ireland provides relevant data on socio-economic factors that may have affected pawnbroking. The population at the time of the 1841 census was 8.17 million, with pre-famine population density averaging 3.42 people per acre. High concentrations of population in small areas may have created sufficient demand for multiple pawnbroking establishments. Urban areas with higher populations may have had a significant proportion of the population excluded from other formal financial lenders.⁹⁴

Although most of the island of Ireland was agrarian in outlook and occupation, an urban society slowly emerged over the nineteenth century. The share of non-agricultural occupations reflects this growing urbanization and specialism; the associated diversification in occupations may have resulted in credit needs different from those of traditional agriculturalists and thus a positive association with pawnbroking. Furthermore, pawnbrokers may have been a source of short-term credit for tradesmen, as was the case in Britain,⁹⁵ since tradesmen found it difficult to access credit from JSBs.⁹⁶ While wage data are not reported in the censuses, indicators of poverty are. The percentage of families living in fourth-class housing, the lowest-quality housing available, reflects absolute poverty.⁹⁷ Access to education, another indicator of poverty, is reflected in illiteracy rates. As illiteracy and fourth-class housing are highly correlated, they cannot be included simultaneously in regression analysis.

In the main analysis the number of pawnbrokers is modelled using count models. Traditional Poisson models assume there is an equality of the (conditional) variance and mean (equidispersion). In practice this can be violated when the variance is greater than the mean (overdispersion).⁹⁸ As a result of overdispersion, a negative binomial model was estimated with the distribution of y_i (the number of pawnbrokers per barony) given x_i (control variables):

$$E(y_i|x_i) = m(x_i\beta) \tag{1}$$

The negative binomial model treats dispersion as a parameter that can be estimated. Where the conditional variance of y_i given x_i is a quadratic of the conditional mean, there is overdispersion.

A similar format can be used to analyse the amount of loans and average loans. Here the specification is a linear regression using ordinary least squares (OLS):

$$y_i = \beta X_i + \varepsilon_i \tag{2}$$

The unit of analysis is a barony and both the negative binomial and the OLS models incorporate robust standard errors. Online appendix S1 reports results for spatial models including spatial lags of both y_i and x_i .

The relevant control variables are drawn primarily from the 1841 census and the newly enacted poor law. Additional data on LFSs, TSBs, and JSBs were collected by the authors from contemporary sources. The main explanatory variables are poverty (illiteracy), wealth (poor law valuation

⁹³ Prager, 'Determinants'; Fowler et al., 'Geography of fringe banking'.

⁹⁴ Caskey, 'Pawnbroking in America', pp. 92–4.

⁹⁵ Tebbutt, Making ends meet, p. 23.

⁹⁶ Report from the S.C. on Industries (Ireland) (P.P. 1884–5, IX), p. 554.

⁹⁷ Prunty, Dublin slums, p. 41.

 $^{^{98}}$ Wooldridge, *Econometric analysis*. Tests indicate the presence of overdispersion (p = 0.02). A negative binomial regression (nb2) was chosen to analyse the count of LFSs; Cameron and Trivedi, *Regression analysis*.

per acre), financial institutions (LFSs, TSBs, and JSBs), and non-agricultural employment. As there may be other confounding factors, provincial dummies are included for the three major provinces: industrial Ulster, commercial Leinster, and food-processing Munster.⁹⁹ See online appendix tables S2 and S3 for a full description of variables and summary statistics.

Table 3 presents results of negative binomial models as both incidence rate ratios (IRR) and marginal effects at means. Results are presented including and excluding Belfast and Dublin.¹⁰⁰ The striking result is the close relationship with other financial institutions. Holding everything constant, a one-unit increase in the number of JSBs, TSBs, and LFSs increases the number of pawnbrokers by a factor of 1.83, 1.52, and 1.10, respectively, and a one-unit increase in non-agricultural employment increases the number of pawnbrokers by a factor of 1.05. In table 3, nei-ther wealth nor poverty is significantly associated with pawnbroking, suggesting that both rich and poor availed of a variety of financial services using the provider that met their needs best. Lastly, the role of Munster is striking. Relative to the other regions it has a very sizeable IRR and marginal effect: in Munster, all else equal, pawnbrokers were a greater source of funds. These results are generally consistent across spatial models reported in online appendix S1.¹⁰¹

Results from OLS models are shown in table 4, again presented with (columns 1 and 3) and without (columns 2 and 4) Belfast and Dublin. For aggregate lending per capita, JSBs are positively associated with pawn loans. Population density is significantly associated (column 1) but not when Belfast and Dublin are excluded (column 2). Again, Munster has a large positive correlation with pawnbroker loans per capita. In terms of mean loan sizes (columns 3 and 4), the results mirror table 3. With the various financial institutions and non-agricultural employment positively correlated with average loan sizes, Munster diverges significantly from the other provinces.

The importance of pawnbroking in Munster needs some further elaboration. This may be a legacy of the 1819–20 banking crisis which hit Munster most heavily;¹⁰² contemporary news reports emphasized the regional impact of the crisis as well as the immediate impact on Cork City itself.¹⁰³ Contemporaries reported that after the collapse of private banks in Munster, bills of exchange substituted for bank notes.¹⁰⁴ While merchants had provided substantial capital for investment in Cork and wider Munster,¹⁰⁵ the banking crisis reduced this source of funds as most private banks were merchant partnerships,¹⁰⁶ and led to a severe regional recession in the early 1820s.¹⁰⁷ The payments problem was somewhat alleviated by the gradual establishment of branches of the newly formed JSBs from 1825 onwards; the Provincial Bank opened a branch in Cork City in September 1825, followed by the Bank of Ireland. This was a slow and rocky process;

¹⁰¹ See spatial regression appendices and results in online app. tabs. S8 and S9.

⁹⁹ Bielenberg, Cork's industrial revolution; idem, Ireland.

¹⁰⁰ Online app. tab. S4 presents correlation matrices and tabs. S5–S7 present stepwise regressions.

¹⁰² Kenny and Turner, 'Wildcat bankers'.

¹⁰³ 'This city, indeed the entire of the South of Ireland, has sustained a calamity which almost completes the climax of its distress, by the failure of one Bank, and the stoppage of another'; *Freeman's Journal*, 29 May 1820.

¹⁰⁴ *Report from the S.C. on the Employment of the Poor in Ireland* (P.P. 1823, VI), p. 162. The continued weaknesses of private banks exacerbated this problem. For example, Daniel Callaghan, director of the Provincial Bank of Cork, stated that in the month (March 1826) preceding the parliamentary inquiry on banking in Ireland, Cork had seen the 'annihilation' of two private banks, one from 'failure' and the other from the death of a partner; *S.C. to Inquire into the State of Circulation of Promissory Notes* (P.P. 1826–7, VI), p. 41.

¹⁰⁵ Bielenberg, Cork's industrial revolution, app. 1.

¹⁰⁶ O'Kelly, Old private banks.

¹⁰⁷ Bielenberg, Cork's industrial revolution, p. 130.

	(1)	(2)	(3)	(4)
	Incidence rat	e ratios	Marginal effe	ct at mean
Loan Fund Societies	1.10^{*}	1.12**	0.204^{*}	0.212**
	(0.056)	(0.058)	(0.109)	(0.106)
Joint-stock banks	1.83***	1.83***	1.280^{**}	1.159**
	(0.215)	(0.211)	(0.583)	(0.568)
Savings banks	1.52**	1.39^{*}	0.888^{**}	0.631*
	(0.247)	(0.241)	(0.379)	(0.353)
Non-agricultural employment	1.05***	1.05***	0.096**	0.094**
	(0.011)	(0.011)	(0.040)	(0.041)
Illiteracy	0.88	0.80	-0.279	-0.418
	(0.915)	(0.851)	(2.222)	(2.045)
Poor law valuation per acre	0.99	0.97	-0.014	-0.060
	(0.005)	(0.052)	(0.011)	(0.104)
City	0.43	0.72	-1.774	-0.630
	(0.247)	(0.312)	(1.488)	(0.952)
Leinster	0.77	0.71	-0.557	-0.657
	(0.380)	(0.358)	(1.085)	(1.028)
Munster	3.69***	3.73***	2.771^{**}	2.530**
	(1.488)	(1.529)	(1.144)	(1.113)
Ulster	1.04	0.98	0.087	-0.033
	(0.548)	(0.531)	(1.112)	(1.040)
Population density	1.00	0.99	0.002	-0.011
	(0.013)	(0.070)	(0.027)	(0.135)
Constant	0.07***	0.07***		
	(0.067)	(0.066)		
Log alpha	0.84	0.87		
	(0.178)	(0.175)		
Observations	322	319	322	319
Model chi-square	409.49	180	409.49	180
Df	11	11	11	11
Loglikelihood	-354	-343	-354	-343
Pseudo R ²	0.21	0.20	0.21	0.20

TABLE 3 Negative binomial regression of the number of pawnbrokers in 1844

Notes: Robust standard errors in parentheses (delta-method standard errors). *** p < 0.01, **p < 0.05, *p < 0.1. *Source*: As for tab. 2.

aggressive branch expansion of the Agricultural & Commercial Bank between 1834 and 1836 led to its collapse. Commercial banks were initially more reticent to lend to industry than the previous private banking regime. It was only in the post-famine period that the JSBs became a major source of credit to industry.¹⁰⁸ Thus, it appears that pawnbrokers substituted for traditional bank-

TABLE 4OLS regressions of pawnbroker loans per capita and mean loan sizes, 1844

	(1)	(2)	(3)	(4)
	Loans per capita	Loans per capita	Mean loans	Mean loans
Loan Fund Societies	-0.75	-0.41	0.011***	0.012***
	(0.796)	(0.769)	(0.003)	(0.003)
Joint-stock banks	16.67***	16.41***	0.022***	0.022***
	(4.871)	(4.93)	(0.005)	(0.005)
Savings banks	-0.54	-3.64	0.032***	0.025**
	(5.779)	(5.812)	(0.011)	(0.011)
Non-agricultural employment	0.28	0.40	0.001^{***}	0.001^{***}
	(0.224)	(0.254)	(0.0004)	(0.0005)
Illiteracy	10.69	11.01	-0.006	-0.007
	(11.258)	(10.819)	(0.037)	(0.037)
Poor law valuation per acre	-0.06	-0.03	0.0002	-0.0002^{*}
	(0.184)	(1.572)	(0.000)	(0.0002)
City	1.05	29.76	-0.058	-0.015
	(26.776)	(22.033)	(0.042)	(0.026)
Munster	12.95**	13.56**	0.062***	0.063***
	(6.108)	(6.027)	(0.015)	(0.015)
Leinster	5.39	4.52	-0.002	-0.003
	(4.035)	(3.856)	(0.013)	(0.013)
Ulster	-6.12	-6.71	0.005	0.003
	(4.401)	(4.291)	(0.015)	(0.015)
Population density	2.01***	0.11	-0.001	-0.001
	(0.671)	(2.237)	(0.001)	(0.0002)
Constant	-15.27	-17.491	-0.030	-0.036
	(11.440)	(11.641)	(0.034)	(0.034)
Observations	322	319	322	319
\mathbb{R}^2	0.41	0.30	0.41	0.40

Notes: Robust standard errors in parentheses. $^{***}p<0.01,\,^{**}p<0.05,\,^*p<0.1.$ Source: As for tab. 2.

ing and payment operations in Munster and continued to do so when joint-stock banking was in its infancy.

The main parallel between our findings and modern studies is the complementary relationship with other providers of fringe banking and the relationship with conventional banking; in particular these findings align with those of Prager.¹⁰⁹ Studies of modern financial services stress the growth of a tiered system with regulated financial services for affluent customers and more expensive and less regulated services for the less well off.¹¹⁰ In the period under study, a tiered system existed, with the regulated JSBs offering services to industry and the wealthy, but our findings suggest that both those of substantial and minimal means used—and used simultaneously—the

¹⁰⁹ Prager, 'Determinants'.

 $^{^{110}}$ Fox and Woodall, 'Cashed out'; Faber, 'Cashing in on distress'.

various financial services of all service providers, regulated or not. We do not document a clear association between fringe banking and poverty. Instead, our findings suggest pawning to be a reliable source of credit to non-agricultural sectors.

IV | DEMAND SIDE: UNDERSTANDING BORROWER NEEDS

Contrary to Clear's contention that pawnbroking represents an activity of the poorest, the Marshal of Dublin described pawnbroking as an indicator of business activity.¹¹¹ Research on pawnbroking outside Ireland illustrates the complexity of pawnbroking as a socio-economic institution used for consumption smoothing and working capital.¹¹² To improve our understanding of demand for pawnbroking services in Ireland, we analyse information from the revealed preferences of borrowers and use insights from contemporaries.

By looking at mean loan sizes (table 1) relative to wage levels, we get an indication of who was pawning.¹¹³ Mean loan sizes from pawnbrokers in the early 1840s were relatively small, two shillings and sixpence (£0.13),¹¹⁴ yet significant in relation to contemporary average weekly wages, about four shillings and sixpence (£0.23) in the 1840s and less, around two shillings, for the 'poor'.¹¹⁵ From 1836 to 1848 pawnbroker loans were approximately 50 per cent of the weekly wages of general labourers in towns, cities, and the countryside. The data suggest that, contrary to the usual perception, pawnbroking was not an activity confined to the poorest.¹¹⁶ Hugh McCall, a Lisburn-based pawnbroker, suggested that it was 'the folly of such reasoning' to assume that pawnbrokers only dealt with the poorest, wondering 'how, in the name of all that is absurd, could a Pawnbroker's profits arise from dealing with those who very seldom have any article to pawn.¹¹⁷ Therefore it is reasonable to suggest that pawnbrokers may have been used by a wide variety of people to tide them over short-term liquidity issues, such as temporary unemployment, or unexpected disasters, or to fund investment or emigration.¹¹⁸ While surviving contemporary pawnbroker accounts are hard to find, evidence from advertised auctions of goods, contemporary reports, as well as thefts from pawnbrokers, show a wide array of pledges from a wide variety of customers. Items included gold and silver watches, jewellery including diamond

¹¹⁵ Bowley, 'Agricultural wages in Ireland', p. 401.

¹¹⁷ Belfast Newsletter, 20 March 1838.

¹¹⁸ Small loans were common features of pawnbrokers everywhere, but as Führer, 'Pawning in German working-class life', p. 42, keenly observes, a loan that was only half someone's wages would not have been expected to provide relief for a permanent loss of income.

¹¹¹ Clear, *Social change*, pp. 31–2; Report of the City Marshal's Office, *Report of the Corporation of Dublin 1886*, p. 40.

¹¹² Hudson, Pawnbroking; Tebbut, Making ends meet; Johnson, Saving and spending; Tomkins, 'Pawnbroking'; Führer, 'Pawning in German working-class life'; Woloson, In hock.

¹¹³ See online app. tabs. S10 and S11 for samples of wages in Ireland.

¹¹⁴ This is comparable to an average \$0.62 (£0.13) pawn loan in New York City in the 1860s; Woloson, In hock, pp. 104–5.

¹¹⁶ The market segmentation in Mexican pawning provides a good illustration. The municipal Monte de Piedad had a loan floor of two pesos, only accepted higher end silver, and had an average loan of 14 pesos from 1830 to 1845 (*c*. £3.86). In contrast private pawnbrokers accepted pawns of lesser value, for example sheets worth ½ reales (equivalent to *c*. 0.06 pesos (*c*. £0.02)), with average loans reported to be at least 10 times lower than the Monte de Piedad, with evidence of loans being four reales (0.5 pesos, *c*. £0.13); Francois, *Culture of everyday credit*, pp. 43, 137, 299. As Mexico was on a silver standard, pound values are approximated using a silver exchange rate following Salvucci, 'Real exchange rate'. Also, thanks to Richard Salvucci for explaining the intricacies of Mexican currency and coinage in the Republican era.

TABLE 5 Loan Fund Society loans, 1841–50

	Loan sizes	1		Implied w	Implied weekly repayment		
	£	£	£	£	£	£	
	Min.	Max.	Mean	Min.	Max.	Mean	
1841	1.89	5.13	3.44	0.09	0.26	0.17	
1842	1.86	4.72	3.47	0.09	0.24	0.17	
1843	2.13	5.17	3.48	0.11	0.26	0.17	
1844	2.43	4.93	3.61	0.12	0.25	0.18	
1845	2.70	5.07	3.74	0.13	0.25	0.19	
1846	2.70	5.26	3.85	0.14	0.26	0.19	
1847	2.37	5.10	3.82	0.12	0.25	0.19	
1848	2.31	6.19	3.90	0.12	0.31	0.20	
1849	2.31	6.46	3.91	0.12	0.32	0.20	
1850	1.66	6.89	3.67	0.08	0.34	0.18	

Source: Loan Fund data: McLaughlin, 'Charitable loan fund societies'; authors' calculations.

rings, silverware, plate, musical instruments, and artworks.¹¹⁹ The 1837–8 pawnbroker report indicates that higher-value pledges such as these were a smaller share of items pledged.¹²⁰ The clientele of pawnbrokers from the higher echelons of society had a desire for discretion; at times it was reported that this meant giving false information about their name and addresses on tickets.¹²¹ Supportive evidence of such clientele come from *cause célèbre* that showed (Protestant) clergymen as customers¹²² and the 'heaps of patrician plate' from the gentry in the possession of pawnbrokers.¹²³ Dickens even alleged that Irish Members of Parliament habitually frequented pawnshops.¹²⁴

LFS loans, repayable weekly and to a lesser extent monthly, were significantly larger than pawnbroker loans. In the 1840s LFS loans averaged £3.50 compared with pawnbroker loans of £0.13. Pawnbroker loans were in the range of 80 per cent of LFS weekly repayments. In the 1840s LFS loans were quite sizeable relative to weekly wages, with weekly repayments approximately equal to agricultural and urban wage levels (see table 5). It was argued in the 1850s that LFSs provided a stimulus to the pawnbroking trade,¹²⁵ and the data in table 2 lend support to this view, as it would have been difficult to repay LFS instalments given prevailing wages.

¹²⁴ C. Dickens, 'My uncle', *Household Words*, vol. iv, no. 89 (6 Dec. 1851), pp. 241–6. This observation elicited a response from the *Cork Examiner*: 'It should be among the pledges required of a candidate of doubtful property qualification, that he shall pledge his honour and his word as often as he will—but his watch never'; *Cork Examiner*, 14 Jan. 1852.

125 Report from the S.C. on Loan Fund Societies (Ireland) (P.P. 1854-5, VII), p. 55.

¹¹⁹ See Kerry Evening Post, 17 June 1848; Cork Examiner, 19 June 1848; Freemans Journal, 12 Oct. 1850.

¹²⁰ For example, when James Walsh, a pawnbroker from Galway, provided evidence of lending £15 for a gold watch and chain he was asked how often he lent over £10 and replied 'not very often'; *Report from the Select Committee on Pawnbroking in Ireland* (P.P. 1837–8, XVII), Q. 1485, p. 84.

¹²¹ Freemans Journal, 2 May 1846.

¹²² Examples include a case involving a Church of Ireland clergyman who perjured himself saying he lost a ticket for pledged firearms but instead sold it and was attempting to defraud the seller of the ticket (*Belfast Newsletter*, 15 Aug. 1851), and the case of a dissenting clergyman who attempted to challenge the pawnbroking acts saying that the pawnbroker had acted illegally in selling his gold watch and chain (*Freemans Journal*, 8 Aug. 1851).

¹²³ Freemans Journal, 23 Jan. 1849.

Contemporary social commentary provides some insight into the demand for pawnbroking services. The 1833–6 Poor Inquiry Commission contains references to pawnbrokers, revealing both the attitudes of upper classes to the poor and pawnbroking and also some of the motives of borrowers.¹²⁶ The reports from Belfast suggested that availing of pawnbrokers was related to 'indulging in drink', but other evidence suggested that pawnbrokers were used to tide people over 'when there is a want of employment or scarcity of food' or 'for the purpose of carrying on a trade'.¹²⁷ In Cork City it was claimed that there was a relationship between alcohol consumption and pawnbroking, but 'it was admitted, however, that they [pawnbrokers] are often of great service, by enabling persons in distress to raise money on their goods, and thereby preventing starvation'.¹²⁸ In Derry there was an accusation that pawning was for the 'purpose of obtaining whiskey', but there were also 'those that pledge for the purpose of carrying on some trade, and those that pledge from immediate necessity'.¹²⁹

In Dublin City it was reported that pawnbroking gave 'opportunities to the poor to deprive themselves of their little necessaries for sums infinitely below their value' and that it created a temptation to engage in criminal activity because of 'the facility which it affords for disposing of property improperly obtained'.¹³⁰ Pawnbrokers were associated with alcoholism among the poor, but this was based on the opinions of the middle class. The poor themselves did not complain about the pawnbroking system, especially since loans were actually close to the full value of the item pledged. It was asserted that 'many of the poor habitually on Saturday and Sunday of each week expend in the public house a considerable part of their earnings, and to supply the pressing wants of their families they have early in the ensuing week to resort to the pawnbroker's, where they deposit their necessary apparel; these articles they again release on Saturday night'.¹³¹ However, their ability to redeem their pledge demonstrates that they were not 'drinking' their loans. The moralistic overtones when discussing pawnbroking clouded the debate on this issue.¹³²

Further information regarding pawning activity is available from famine-era parliamentary reports, which sought information from pawnbrokers regarding the state of the poor in the country.¹³³ These reports represent an interesting vantage point as they occur during a period of intense crisis in the country. What they reveal is that pawnbrokers were used by those who had valuable tangible assets, whether clothes, farming implements, or jewellery. Contemporary newspaper reports corroborate these views that the pawnbrokers had facilitated the poor in the initial years of the famine. A pawnbroker in Bandon reported that loans were £2500 above usual for the same period of the year but as they were 'crammed to inconvenience' they rejected pledges

¹²⁶ For example, 'The feelings of shame which formerly prevented pledging have disappeared, and the practice is now resorted to openly and without hesitation'; *Reports on the State of the Poor* (P.P. 1836, XXX, XXXI, XXXII, XXXIII, XXXIV), p. 19.

¹²⁷ Ibid., p. 20.

¹²⁸ Ibid., p. 26.

¹²⁹ Ibid., p. 79.

¹³⁰ Ibid., p. 117.

¹³¹ Ibid., p. 117.

¹³² For example, in the parish of Kilbrogan in Cork, the Rev. H. J. Newman opined that pawnbrokers' 'dealings principally carried on with the lowest class, and do much harm—facilitate the working of vice, and cause misery'. Maskeylne Alcock, the resident landlord, was more prosaic. He observed that pawnbrokers were, 'used generally by the poor, sometimes by the middle class, according to their necessities'; ibid., p. 200e.

¹³³ Papers Relating to Proceedings for the Relief of the Distress (P.P. 1849, XLVIII).

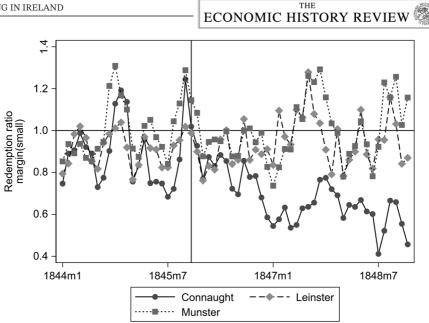


FIGURE 1 Monthly redemption ratios, January 1844 to January 1848. Notes: Figure is a weighted average where weights are derived from share of pledges received. See figure S4 in online appendix for all figure of redemption ratios for all available pawnbrokers. Horizontal line at 1 indicates complete loan redemption. Vertical line at 1845m11 indicates start of famine period. Source: Papers Relating to Proceedings for the Relief of the Distress (P.P. 1849, XLVIII)

owing to a lack of storage.¹³⁴ Similar stories were relayed in other newspapers that pawnbrokers had become 'choked' and had 'no more capital to advance';¹³⁵ that pawnbrokers in Skibbereen, Mallow, and Fermoy were closed against receiving any more property at present as pledges;¹³⁶ and that borrowers had nothing left to pawn.¹³⁷ Once all valuable assets were pledged, profitmaximizing pawnbrokers, concerned with their bottom line rather than borrower welfare-the professed concern of the charitable LFS—could provide nothing further to would-be borrowers.

Parliamentary reports include some data on monthly pledges and redemptions for 18 pawnbrokers.¹³⁸ The distribution of pawnbrokers is disproportionately from famine-affected districts in Mayo (two), Galway (three), and Kerry (six), but also from districts less affected by famine in Leinster (Wexford, Westmeath, and Meath). Here we construct monthly redemption ratios of pledges returned to pledges received by 18 pawnbrokers (see figure 1),¹³⁹ the data covering almost two years of pre-famine activity as well as the impact of the famine. These figures illustrate that redemptions were central to the pawnbroking business model. In most cases there were no noticeable breaks in this rate, although an obvious outlier is Ballina in Mayo where the ratio collapsed. A similar finding is reported by Ó Gráda using a sample of pledges

¹³⁴ Nation, 24 Nov. 1846.

¹³⁵ Kerry Examiner, 22 Dec. 1846.

¹³⁶ Cork Examiner, 11 Jan. 1847.

¹³⁷ Freemans Journal, 5 Jan. 1847.

¹³⁸ Papers Relating to Proceedings for the Relief of the Distress (P.P. 1849, XLVIII).

 $^{^{139}}$ We use current month (M_t) for both pledges returned and pledges received to construct this ratio. An alternative is to use pledges returned in M_{t+1} relative to pledges received in M_t , this has little effect on the pattern of the ratio.

and redemptions from six pawnbrokers (in New Ross, Gort, Tipperary, Tralee, Loughrea, and Mullingar).¹⁴⁰ The seasonality of pawning supports the view of Joseph Finegan, a pawnbroker from Mullingar, that 'the numbers pledged and redeemed for the first three or four months in every year, are less than the summer months, in consequence of the spring work and cheapness of provisions'.¹⁴¹

Parliamentary correspondence provides information on what assets were pawned; the articles were primarily clothes, bedding, and furniture.¹⁴² Michael Murray, inspector of the Ballinrobe Poor Law Union, believed 'that the long existing poverty of the population, has of itself precluded the possibility of their realising, or if realised, retaining property of a description sufficiently valuable to admit of being taken in deposit'.¹⁴³ A notable aspect of the data from the 1840s is the seasonality of lending, with pawning greatest in the months prior to harvest as 'the stock of potatoes is exhausted and labour scarce'. Redemptions took place following the harvest as 'the labourer can support himself on the potatoes he has himself planted, and apply his wages to the redemption of his clothes from the pawn office'.¹⁴⁴

One of the noticeable aspects of these reports is the composition of those pawning before and during the famine, with the poorest squeezed from the market as they no longer had assets of appraisable value.¹⁴⁵ Mr. Barron, a poor law inspector, noted that 'a much better class of people than formerly are obliged to lodge deposits with the pawnbrokers; and that the poorer people's clothes are often refused, from the fact of their being so bad, and so much worn out^{2,146}. It was reported that the business of pawnbrokers in Carrick-on-Shannon, Co. Leitrim, 'confined to the better classes in society, and to the comparatively comfortable farmers, having deemed it expedient to decline accepting of the filthy and valueless rags presented for their acceptance by the poorer classes'.¹⁴⁷ It was reported that 'the diminution' of pawning in Fermoy, Co. Tipperary, in 1847 and 1848, was 'caused by the peasantry not having any articles to pledge'.¹⁴⁸ John McCarthy, a pawnbroker in New Ross, Co. Wexford, concurred.¹⁴⁹ Newspaper reports corroborate this. For example, both the Freemans Journal and the Cork Examiner report an increase in pledging of silverware during the famine. The Freemans Journal suggested this was a sign of decay (insolvency) in the Irish aristocracy, whereas the *Examiner* saw it as ratepayers needing greater liquidity.¹⁵⁰ Either way, such was the reported extent of pawning that the price of wrought silver plate fell by as much as 17 per cent.

Elsewhere, John Hanagan and Edward Kennefick, pawnbrokers from Dungarvan, observed that the usual clientele of pawnshops ('the working population') were greatly diminished due to either death, migration, or entry to the workhouse, and that the remaining population was 'totally unable to apply to pawn-offices either to buy, pledge, or redeem; and the remaining part

- ¹⁴⁵ Ibid., p. 119.
- ¹⁴⁶ Ibid., p. 122.
- ¹⁴⁷ Ibid., p. 133. ¹⁴⁸ Ibid., p. 146.
- 101u., p. 140
- ¹⁴⁹ Ibid., p. 151.

¹⁴⁰ Ó Gráda, Black '47 and beyond.

¹⁴¹ Papers Relating to Proceedings for the Relief of the Distress (P.P. 1849, XLVIII).

¹⁴² For example, ibid., p. 113.

¹⁴³ Ibid., p. 132.

¹⁴⁴ Ibid., p. 113.

¹⁵⁰ Freemans Journal, 23 Jan. 1849; Cork Examiner, 16 April 1849.

thereof are reduced to utter destitution, and are also unable to resort to the pawn-offices in the usual manner, which in our opinion, is the cause of the pawnbroking trade being so languid as it is at present and very likely to be worse'.¹⁵¹

The practice of weekly pledging of clothes was noted by a poor law inspector in Limerick in the 1840s: 'a practice so common a few years ago, is now almost altogether discontinued; not that the people are less distressed, but from the fact of not having a second suit'.¹⁵² This practice predates the famine, as it was observed in 1822 in Limerick that 'many persons pawned the articles of dress, least necessary, in warm weather, and even their bed clothes to procure present subsistence'.¹⁵³ Saturday redemptions were common in Britain too, where the working classes pledged their 'Sunday best' for the week and redeemed them for Sunday.¹⁵⁴

Lastly, the 1849 parliamentary reports contain some information on loans and pledges.¹⁵⁵ While Ó Gráda highlights how Dublin experienced a decline in mean loan sizes during the famine,¹⁵⁶ this pattern varied across the island.¹⁵⁷ Average loan sizes increased in Cork and remained constant in Limerick and Belfast, but decreased substantially in Waterford and in other towns. Further data on monthly lending are available for a subgroup of 46 pawnbrokers (there are ticket indices for a further 22 pawnbrokers, but these do not include loan amounts). We construct monthly indices of pawnbroker lending and pledging, where weights are based on pawnbroker share of the sample aggregate lending/tickets. Figure 2 highlights the seasonality of these monthly data and indicates a slight decrease in pawnbroker activity. The fact that average pawnbroker loans remain relatively constant supports a changing clientele as the pledges offered were of a similar value but pledged by a different group.¹⁵⁸ Figure 3 plots the pawnbroking loan index relative to other available monthly economic data on money supply.¹⁵⁹ Here we see a similar pattern in activity, which supports findings based on cross-sectional data that pawnbroking was a critical component of the financial system.

In June 1849 Mr. Reynolds, the Marshal of Dublin, noted that the 'pawnbrokers who had previously resided in small country towns in Ireland had almost all disappeared from the country towns where they were located' as they could not take pledges from the poor of the country.¹⁶⁰ Yet, only a few months later, the *Cork Examiner* noted that a prominent pawnbroker in Tralee received £500 for outstanding loans and had received new pledges, a sign of 'returning comparative prosperity'.¹⁶¹ Other evidence, such as occupations reported in censuses (1841 and 1851), shows an increase in pawnbroker numbers between the census years, and does not support the Marshal's impression of irreversible decline.¹⁶²

¹⁵¹ Papers Relating to Proceedings for the Relief of the Distress (P.P. 1849, XLVIII), p. 110.

¹⁵² Ibid., p. 112.

- ¹⁵³ Report from the S.C. on the Employment of the Poor in Ireland (P.P. 1823, VI), p. 40.
- ¹⁵⁴ Johnson, Saving and spending, pp. 165–88.
- ¹⁵⁵ Papers Relating to Proceedings for the Relief of the Distress (P.P. 1849, XLVIII).
- 156 Ó Gráda, Black '47 and beyond.
- ¹⁵⁷ Annual data for major towns are highlighted in online app. fig. S2.
- ¹⁵⁸ Online app. fig. S3 shows average loans by county.
- ¹⁵⁹ Data from Kenny and Lennard, 'Monetary aggregates for Ireland'.
- 160 Kerry Evening Post, 27 June 1849.
- ¹⁶¹ Cork Examiner, 7 Sept. 1849.

¹⁶² Those identifying as pawnbrokers increased from 321 to 452 between 1841 and 1851. Increases were seen in 25 out of 32 counties. Data referenced from Crawford, Dowling, Kennedy, and Clarkson, 'Database'.

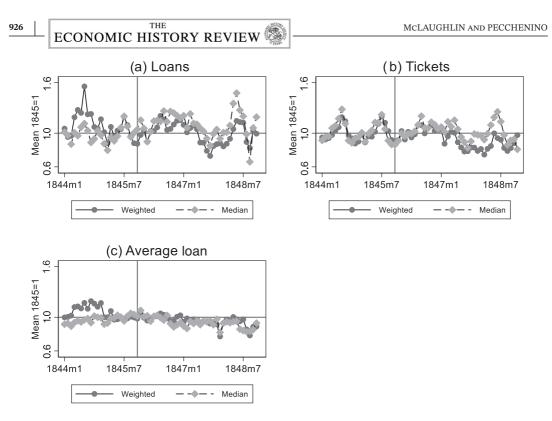


FIGURE 2 Monthly indices of pawnbroker loan amounts (loans) and number of loans (tickets) (mean of 1845 = 1). *Note*: Loan indices, comprised of 46 pawnbroker returns; ticket indices comprised of 68 pawnbroker returns; mean loan sized derived from 46 pawnbroker returns (amount lent/ tickets). Weights based on share of total amount lent for the 46 pawnbrokers; median is annual median mean loan size by all reporting pawnbrokers. Vertical line at 1845m11 indicates start of famine period. *Source: Papers Relating to Proceedings for the Relief of the Distress* (P.P. 1849, XLVIII)

V | CONCLUSION

This article has explored the history of pawnbroking in famine and pre-famine Ireland. Using historical and econometric methodologies, it has shown the importance of pawnbroking as an aspect of everyday financial life throughout the island, with highest concentrations in Belfast and Dublin City. Pawnbrokers provided liquidity to Irish households, smoothed income and consumption, and provided credit for tradespeople. They did this daily by making fully collateralized loans on clothes, furniture and other household goods, trade-goods, jewellery, and plate in a very competitive market. Pawnbrokers' profits were secured by the value of the goods, not the ability of those making pledges to repay. Furthermore, they were equal-access, open to the poor as well as the better off and rich.

The determinants of pawnbroking in pre-famine and famine Ireland bear resemblance to findings for modern-day fringe banking. Fringe banking has expanded both in reach and services offered in the twenty-first century, as access to formal credit fell because of the financial crisis and the Coronavirus pandemic, which forced individuals to pawn assets to survive and thrive.¹⁶³ As

¹⁶³ For example, C. Seib, 'Debt charities cast a wary eye on waters as loan sharks circle', *The Times*, 25 March 2008; J. Horowitz, 'Virus revives Italy's age-old shadow safety net: the pawnshop', *New York Times*, 6 July 2020.

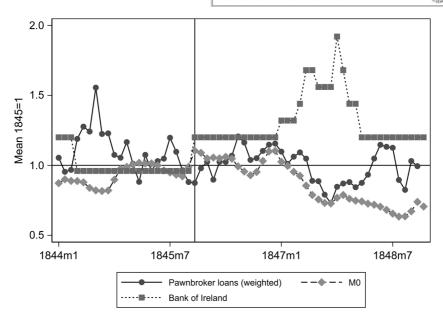


FIGURE 3 Monthly indices of pawnbroker loans, M0 narrow money supply, currency in the hands of the public, and Bank of Ireland discount rate (mean 1845 = 1). *Sources: Papers Relating to Proceedings for the Relief of the Distress* (P.P. 1849, XLVIII); Kenny and Lennard, 'Monetary aggregates for Ireland'

is the case today, pawnbrokers in nineteenth-century Ireland met nascent and existing demand, including in the industrializing regions where non-agricultural employment was expanding and where the 'modern' financial system, as represented by JSBs, was weak.

The much maligned pawnbroking industry provided funds on the value of the pledge and did not enquire into their ultimate uses, allowing customers to apply funds for pedestrian but crucial activities, such as ensuring there was food on the table for small farmers and labourers when the potato harvest was not yet dug or for fishermen when the fish were not running.¹⁶⁴ Pawnbrokers also enabled the repayment of LFS loans or the payment of rent, something JSBs and LFSs would have been unwilling to and TSBs could not do.

The famine was a watershed moment for the pawnbroking industry. As both customers and brokers emigrated post-famine, the history of the Irish pawnbroking industry enters transnational territory. Woloson highlights how, contrary to popular perceptions of pawnbroking being a Jewish-dominated industry in the US, the Irish led the US pawn trade in the post-famine years.¹⁶⁵ In some cities this meant graduating from second-hand dealing into more lucrative pawnbroking trade; in others, such as Chicago, the Irish dominated pawnbroking quite early on, only later superseded by Jewish brokers. Obvious parallels can be made with other financial experiences of emigrants, notably remittances and the emigrant savings banks.¹⁶⁶ The Irish appear to export their financial habits (pawning and saving), which begs the question: was it the financially savvy who were most able to emigrate, and those with good saving and investing habits who prospered?

¹⁶⁴ Woodham Smith's classic work on the Irish famine is replete with references to pawnbrokers, including fishermen who pawned their gear 'to buy a little meal'; Woodham-Smith, *Great hunger*, p. 291.

¹⁶⁵ Woloson, In hock, p. 71.

¹⁶⁶ Anbinder, Ó Gráda, and Wegge, 'Networks and opportunities'.

ACKNOWLEDGEMENTS

We would like to thank Sean Kenny and three anonymous referees for their constructive feedback. Open access funding provided by IReL.

REFERENCES

- Anbinder, T., Gráda, Ó. C., and Wegge, S. A., 'Networks and opportunities: a digital history of Ireland's Great Famine refugees in New York', *American Historical Review*, 124 (2019), pp. 1591–629.
- Barrow, G. L., The emergence of the Irish banking system 1820-1845 (Dublin, 1973).
- Bhutta, N., 'Payday loans and consumer financial health', Journal of Banking and Finance, 47 (2014), pp. 230–42.
- Bhutta, N., Skiba, P. M., and Tobacman, J., 'Payday loan choices and consequences', *Journal of Money, Credit, and Banking*, 47 (2015), pp. 223–59.
- Bielenberg, A., Cork's industrial revolution 1780-1880: development or decline (Cork, 1991).
- Bielenberg, A., Ireland and the industrial revolution: the impact of the industrial revolution on Irish industry, 1801–1922 (Milton Park, 1991).
- Bouman, F. J. A. and Houtman, R., 'Pawnbroking as an instrument in rural banking in the Third World', *Economic Development and Cultural Change*, 37 (1988), pp. 69–89.
- Bowley, A., 'Agricultural wages in Ireland', Journal of the Royal Statistical Society, 62 (1899), pp. 550-70.
- Brooks, R. R. W., 'Credit past due', Columbia Law Review, 106 (2006), pp. 994-1028.
- Cameron, A. C. and Trivedi, P. K., Regression analysis of count data (2nd edn., Cambridge, 2013).
- Carbonell-Esteller, M., 'Montes de Piedad and savings banks as microfinance institutions on the periphery of the financial system of mid-nineteenth century Barcelona', Business History, 54 (2012), pp. 363–80.
- Carboni, M. and Fornasari, M., 'The "untimely" demise of a successful institution: the Italian Monti di pietà', Financial History Review, 26 (2019), pp. 147–70.
- Carrell, S. and Zinman, J., 'In harm's way? Payday loan access and military personnel performance', *Review of Financial Studies*, 27 (2014), pp. 2805–40.
- Caskey, J. P., 'Pawnbroking in America: the economics of a forgotten credit market', *Journal of Money, Credit and Banking*, 23 (1991), pp. 85–99.
- Caskey, J. P., Fringe banking: check-cashing outlets, pawnshops and the poor (New York, 1994).
- Caskey, J. P., 'Fringe banking and the rise of payday lending', in P. Bolton and H. Rosenthal, eds., *Credit markets for the poor* (New York, 2005), pp. 17–45.
- Caskey, J. P. and B. J. Zikmund, 'Pawnshops: the consumer's lender of last resort', *Federal Reserve Bank of Kansas Economic Review*, 75, 2 (1990), pp. 5–18.
- Clear, C., Social change and everyday life in Ireland, 1850-1922 (Manchester, 2007).
- Colvin, C. L., Henderson, S., and Turner, J. D., 'The origins of the (cooperative) species: Raiffeisen banking in the Netherlands, 1898–1909', *European Review of Economic History*, 24 (2020), pp. 749–82.
- Cover, J., Fuhrman Spring, A., and Garshick Kleit, R, 'Minorities on the margins? The spatial organization of fringe banking services', *Journal of Urban Affairs*, 33 (2011), pp. 317–44.
- Crawford, E. M., Dowling, M. W., Kennedy, L., and Clarkson, L. A., 'Database of Irish Historical Statistics: Occupations, 1831–1911' [data collection], UK Data Service. SN: 3495 (1997), http://doi.org/10.5255/UKDA-SN-3495-1.
- Danieri, C. L., Credit where credit is due: the Mont-de-Piété of Paris, 1777-1851 (New York, 1991).
- Elliehausen, G., 'An analysis of consumers' use of payday loans', Financial Services Research Program monograph no. 41 (2009).
- Elliehausen, G. and Lawrence, E. C., 'Payday advance credit in America: an analysis of customer demand', Credit Research Center, McDonough School of Business, monograph no. 35 (2009).
- Faber, J. W., 'Cashing in on distress: the expansion of fringe financial institutions during the great recession', *Urban Affairs Review*, 54 (2018), pp. 663–96.
- Fass, S. M. and Francis, J., 'Where have all the hot goods gone? The role of pawnshops', Journal of Research in Crime and Delinquency, 41 (2004), pp. 156–79.
- Fitzpatrick, J., Three brass balls: the story of the Irish pawnshop (Cork, 2001).
- Fowler, C. S., Cover, J. K., and Kleit, R. G., 'The geography of fringe banking', *Journal of Regional Science*, 54 (2014), pp. 688–710.

- Fox, J. A. and Woodall, P., 'Cashed out: consumers pay step premium to "bank" at check cashing outlets', *Consumer Federation of America* report (2006).
- Francois, M. E., A culture of everyday credit: housekeeping, pawnbroking, and governance in Mexico City, 1750–1920 (Lincoln, 2006).
- Führer, K. C., 'Pawning in German working-class life before the First World War', *International Review of Social History*, 46 (2001), pp. 29–44.
- Gallmeyer, A. and Roberts, W. T., 'Payday lenders and economically distressed communities: a spatial analysis of financial predation', *Social Science Journal*, 46 (2009), pp. 521–38.
- Gibbon, P. and Higgins, M. D., 'Patronage, tradition, and modernisation: the case of the Irish "gombeenman", *Economic and Social Review*, 6 (1974), pp. 27–44.
- Goodspeed, T. B., Famine and finance: credit and the Great Famine of Ireland (2016).
- Goodspeed, T. B., 'Microcredit and adjustment to environmental shock: evidence from the Great Famine in Ireland', Journal of Development Economics, 121 (2016), pp. 258–77.
- Graves, S. M., 'Landscapes of predation, landscapes of neglect: a location analysis of payday lenders and banks', *Professional Geographer*, 55 (2003), pp. 303–17.
- Hall, F. G., History of the Bank of Ireland, 1783-1946 (Dublin, 1948).
- Hancock, W. N., 'On the extension of the laws of pawnbroking now in force in Great Britain to Ireland', *Journal of the Statistical and Social Inquiry Society of Ireland*, VII (1876), pp. 54–60.
- Hardaker, A., A brief history of pawnbroking (1892).
- Higgins, M. D., 'The "gombeenman" in fact and fiction', Études irlandaises, 10 (1985), pp. 31-52.
- Hollis, A. and Sweetman, A., 'Microcredit in prefamine Ireland', *Explorations in Economic History*, 35 (1998), pp. 347–80.
- Honohan, P., 'To what extent has finance been a driver of Ireland's economic success?', *ESRI Quarterly Economic Commentary* (Winter 2006), pp. 59–72.
- Hudson, K., Pawnbroking: an aspect of British social history (Salem, Mass., 1982).
- Ismail, A. G. and Ahmad N. Z., 'Pawnshop as an instrument of microenterprise credit in Malaysia', *International Journal of Social Economics*, 24 (1997), pp. 1343–52.
- Johnson, P., Saving and spending: the working-class economy in Britain, 1870–1939 (Oxford, 1985).
- Kennedy, L., 'A sceptical view on the reincarnation of the Irish "gombeenman", *Economic and Social Review*, 8 (1977), pp. 213–22.
- Kenny, S. and Lennard, J., 'Monetary aggregates for Ireland, 1840–1921', *Economic History Review*, 71 (2018), pp. 1249–69.
- Kenny, S. and Turner, J. D., 'Wildcat bankers or political failure? The Irish financial pantomime, 1797–1826', European Review of Economic History, 24 (2020), pp. 522–77.
- Kubrin, C. E., Squires, G. D., Graves, S. M., and Ousey, G. C., 'Does fringe banking exacerbate neighborhood crime rates? Investigating the social ecology of payday lending', *Criminology & Public Policy*, 10 (2011), pp. 437–66.
- Lamberte, M. B., 'An analysis of the role of pawnshops in the financial system', *Philippine Institute for Development Studies working chapter no. 88-0* (1988).
- Lee, A. M., Gainey, R., and Triplett, R., 'Banking options and neighborhood crime: does fringe banking increase neighborhood crime?', *American Journal of Criminal Justice*, 39 (2014), pp. 549–70.
- McLaughlin, E., 'An experiment in banking the poor: the Irish Mont-de-Piété, c. 1830–1850', Financial History Review, 20 (2013), pp. 49–72.
- McLaughlin, E., 'Charitable loan fund societies in Ireland, c. 1820–1914', in L. Geary and O. Walsh, eds., Philanthropy in nineteenth century Ireland (Dublin, 2014), pp. 59–81.
- McLaughlin, E. and Pecchenino, R., 'Financial inclusion with hybrid organizational forms: microfinance, philanthropy, and the poor law in Ireland, c. 1836–1845', Enterprise & Society (2021), http://doi.org/10.1017/eso.2020.67.
- McMahon, C. M., 'The regulation and development of the British moneylending and pawnbroking markets, 1870–2016' (unpub. Ph.D. thesis, Univ. of Cambridge, 2018).
- Melzer, B. T., 'The real costs of credit access: evidence from the payday lending market', *Quarterly Journal of Economics*, 126 (2011), pp. 517–55.
- Minkes, A. L., 'The decline of pawnbroking', *Economica*, 20, 77 (1953), pp. 10–23.
- Morgan, D. P., 'Defining and detecting predatory lending', Federal Reserve Bank of New York, staff report no. 273 (2007).

- Morgan, D. P. and Strain, M. R., 'Payday holiday: how households fare after payday credit bans', Federal Reserve Bank of New York staff report no. 309 (2008).
- Morgan, D. P., Strain, M. R., and Seblani, I., 'How payday credit access affects overdrafts and other outcomes', *Journal of Money, Credit and Banking*, 44 (2012), pp. 519–31.
- Morse, A., 'Payday lenders: heroes or villains?' Journal of Financial Economics, 102 (2011), pp. 28-44.
- Murhem, S., 'Credit for the poor: the decline of pawnbroking 1880–1930', *European Review of Economic History*, 20 (2016), pp. 198–214.
- Ó Gráda, C., 'Soláthar Creidmheasa don Ísealaicme in Éirinn san 19ú Aois', *Central Bank of Ireland Quarterly Bulletin* (Autumn 1974), pp. 120–35.
- Ó Gráda, C., Black '47 and beyond: the Great Irish Famine in history, economy, and memory (Princeton, NJ, 2009).
- O'Kelly, E., Old private banks and bankers of Munster (Cork, 1959).
- Pastureau, G. and Blancheton, B., 'The success of the Bordeaux Mont-de-Piété, 1801–1913', *Financial History Review*, 21 (2014), pp. 281–99.
- Persson, K. G. and Sharp, P., An economic history of Europe: knowledge, institutions, and growth, 600 to present (Cambridge, 2016).
- Porter, H. J., 'A statistical account of loan funds in Ireland, for the year 1840', *Journal of the Statistical Society of London*, 4 (1841), pp. 209–24.
- Prager, R. A., 'Determinants of the locations of alternative financial service providers', *Review Industrial Organization*, 45 (2014), pp. 21–38.
- Prunty, K., Dublin slums, 1800-1925: a study in urban geography (Dublin, 1998)
- Raymond, J. R., 'Pawnbrokers and pawnbroking in Dublin: 1830–1870', Dublin Historical Record, 32 (1978), pp. 15–26.
- Rivlin, G., Broke, USA: from pawnshops to Poverty Inc.-how the working poor became big business (New York, 2010).
- Rowlingson, K., Appleyard, L., and Gardner, J., 'Payday lending in the UK: the regul(aris)ation of a necessary evil?', *Journal of Social Policy*, 45 (2016), pp. 527–43.
- Salvucci, R. J., 'The real exchange rate of the Mexican Peso, 1762–1812: a research note and estimates', *Journal of European Economic History*, 23 (1994), pp. 131–40.
- Shackman, J. D. and Tenney, G., 'The effects of government regulations on the supply of pawn loans: evidence from 51 jurisdictions in the US', *Journal Financial Services Research*, 30 (2006), pp. 69–91.
- Skully, M. T., 'The development of the pawnshop industry in East Asia', in F. J. A. Baumann and O. Hospes, eds., *Financial landscapes reconstructed* (Boulder, Co., 1994), pp. 21–9.
- Smiles, S., Self-help (Oxford, 1856, repr. 2002).
- Smith, T. E., Smith, M. M., and Wackes, J., 'Alternative financial service providers and the spatial void hypothesis', Regional Science and Urban Economics, 38 (2008), pp. 205–27.
- Stegman, M. A., 'Payday lending', Journal of Economic Perspectives, 21 (2007), pp. 169-90.
- Tebbutt, M., Making ends meet: pawnbroking and working-class credit (New York, 1983).
- Tomkins, A., 'Pawnbroking and the survival strategies of the urban poor in 1770s York', in S. King and A. Tomkins, eds., *The poor in England 1700–1850. An economy of makeshifts* (Manchester, 2003), pp. 166–98.
- Visano, B. S., 'Different and unequal: payday loans and microcredit in Canada', *Journal of Economic Asymmetries*, 5 (2008), pp. 109–23.
- Washington, E., 'The impact of banking and fringe banking regulation on the number of unbanked Americans', *Journal of Human Resources*, 41 (2006), pp. 106–37.
- Wilcox, P. and Eck, J. E., 'Criminology of the unpopular: implications for policy aimed at payday lending facilities', *Criminology & Public Policy*, 10 (2011), pp. 473–82.
- Woloson, W. A., In hock: pawning in America from independence through the Great Depression (Chicago, Ill., 2009). Woodham-Smith, C., The great hunger: Ireland 1845–1849 (1962).
- Wooldridge, J. M., Econometric analysis of cross section and panel data (Cambridge, Mass., 2002).
- World Bank, World development report 2014 (Washington, DC, 2013).
- Zinman, J., 'Restricting consumer credit access: household survey evidence on effects around the Oregon rate cap', Journal of Banking & Finance, 34 (2010), pp. 546–56.

OFFICIAL PUBLICATIONS

- A Bill [as Amended by the Select Committee] for Consolidating with Amendments the Acts Relating to Pawnbrokers in Great Britain (P.P. 1872, III).
- A Bill for Consolidating with Amendments the Acts Relating to Pawnbrokers in Great Britain (173) (P.P. 1872, III).

A Bill to Amend the Laws Relating to Pawnbrokers (79) (P.P. 1870, III).

A Bill to Amend the Laws Relating to Pawnbroking in Ireland (P.P. 1843, III).

Evidence Taken before Her Majesty's Commissioners of Inquiry into the State of the Law and Practice in Respect to the Occupation of Land in Ireland. Part I, II, III (P.P. 1845, XIX).

- First Report of the Commissioners Appointed to Inquire into the Municipal Corporations in Ireland (P.P. 1835, XXVII, XXVIII).
- Papers Relating to Proceedings for the Relief of the Distress, and State of Unions and Workhouses, in Ireland. Eighth Series [1042] (P.P. 1849, XLVIII).
- Report from the Select Committee on the Employment of the Poor in Ireland (P.P. 1823, VI).
- Report from the Select Committee on Industries (Ireland) (288) (P.P. 1884-5, IX).
- Report from the Select Committee on Loan Fund Societies (Ireland) (259) (P.P. 1854-5, VII).
- Report from the Select Committee on State of Law affecting Pawnbrokers; Together with the Proceedings of the Committee, Minutes of Evidence, and Appendix (377) (P.P. 1870, VIII).

Select Committee on State of Law affecting Pawnbrokers: Report, Proceedings (419) (P.P. 1871, XI).

- Report from the Select Committee on Pawnbrokers Bill; Together with the Proceedings of the Committee and Minutes of Evidence (P.P. 1872, XII).
- Report from the Select Committee on Pawnbroking in Ireland (P.P. 1837-8, XVII).
- Report of the Commissioner Appointed to Inquire into the Laws of Pawnbroking in Ireland (P.P. 1867-8, XXXII).
- Reports of the Corporation of Dublin, Report of the City Marshal's Office, vol. ii, no. 74 (1886), pp. 39-41.
- Reports of the Corporation of Dublin, Report of the Town Clerk to the Committee of the Whole House, re the Office of the City Marshal, vol. ii, no. 73 (1886), pp. 15–38.
- Reports on the State of the Poor, and on the Charitable Institutions in Some of the Principal Towns (P.P. 1836, XXX, XXXI, XXXII, XXXIII, XXXIV).
- Return from the Marshal of the City of Dublin of the Pawnbrokers of Ireland, for the Year Ending 31 December 1844 (P.P. 1845, XLV).
- Select Committee to Inquire into the State of Circulation of Promissory Notes under the Value of £5 in Scotland and Ireland, Minutes of Evidence (P.P. 1826–7, VI).

SUPPORTING INFORMATION

Additional Supporting Information may be found in the online version of this article at the publisher's website:

S1. Data summary and additional regressions

How to cite this article: McLaughlin, E. and Pecchenino, R., 'Fringe banking and financialisation: Pawnbroking in pre-famine and famine Ireland', *Economic History Review*, 75, (2022), pp. 903–931. https://doi.org/10.1111/ehr.13132